[Tokyo Subway 72-hour Ticket + Keisei Skyliner Round Trip Ticket (Limited Express)]

Adult: 5,400 yen, Child: 2,700 yen

Where to buy	 Ticket counters at Narita Airport Station or Airport Terminal 2 Station Keisei Electric Railway ticket counters at Narita Airport Arrival Lobby *Only sold to visitors from overseas (passports will be checked)
Valid period	Tokyo Subway 72-hour Ticket: Valid for 72 hours after first use within the expiry date stated on the back of the ticket
Valid route	[Keisei Line] One-way or round trip from Narita Airport Station or Airport Terminal 2 Station to Keisei Ueno Station [Tokyo Subway Ticket] All Tokyo Metro and Toei Subway lines

DAY ONE (18th July) - Settle down

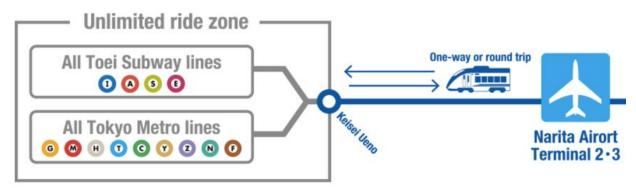
Arrive at Narita Airport 12.10PM

Head to buy:

- A. One way train ticket to Tokyo (buy Tokyo Subway 72-hour Ticket + Keisei Skyliner Round Trip Ticket (Limited Express)

 SKYLINER & KEISEI INFORMATION CENTER(Narita Airport Terminal 2·3 stn.
- B. Buy Wifi Egg at airport

The Keisei Skyliner & Tokyo Subway Ticket includes one-way or return fare between Narita International Airport and Keisei Ueno Station plus the Tokyo Subway Tokyo Metro Subway) Free Ticket (24 hours, 48 hours or 72 hours).



^{*}Tickets are valid for six months from date of sale.

DIRECTION:

Narita Airport Terminal 2 [take Skyliner] to Nippori Station (KS02) [Transfer] to JR Yamanote Line

You'll see Shibuya clearly marked on the boards.

Shibuya Station [walk 7 minutes] to Shibuya Tobu Hotel (use GPS)

Check in Hotel at

Shibuya Tobu Hotel

渋谷東武ホテル 3-1 Udagawa-cho, Shibuya, Tokyo, Japan 150-0042 渋谷区宇田川町3-1, 渋谷, 東京, 日本 150-0042

Booking ID: 125639249

To-do list:

7 - Eleven food Ichiran Ramen

DAY TWO (19th July) - Rachell's ultimate goal

Morning:

(Omotesando Station) - check Google Maps Dominique Ansel, Happy Fluffy Pancake NALU Cafe

Harajuku, Takeshita Street,

Mocha's Cafe (Cat Cafe) Have a hedgehog cafe nearby!

DAY THREE (20th July) - Shopping for both

(Omotesando Station) - check phone metro app Dominique Ansel, Happy Fluffy Pancake NALU Cafe (Shibuya Station)
Shibuya 109
109 Men's
MEGA Don Quijote Shibuya Honten
(walk further up from Shibuya 109, 6 mins walk from Shibuya station)

COLLECT JR PASS FROM HOTEL RECEPTIONIST

- EXCHANGE AT SHIBUYA INFORMATION CENTER (SOUTH)
- OPEN AT 10AM 630PM

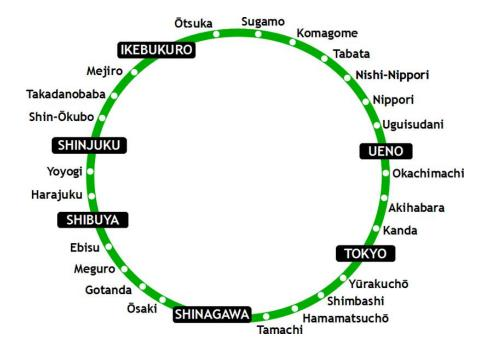
DAY FOUR (21st July) - Activate JR Pass

Check out Shibuya Tobu Hotel

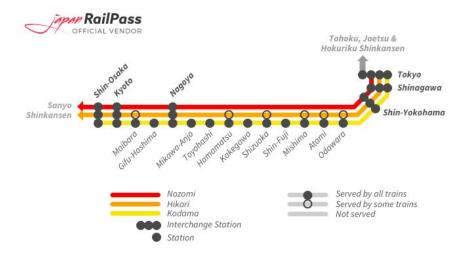
DIRECTION:

Prepare to go Osaka

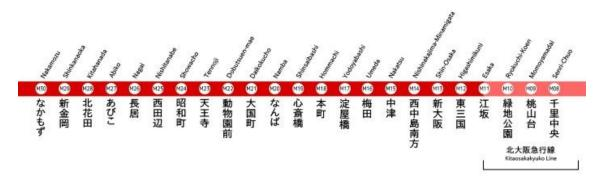
- 1. From Shibuya Tobu Hotel, walk/cab to Shibuya station
- 2. Take Yamanote Line For Shinagawa/Tokyo (Counter clockwise) Platform 2
- 3. Total 5 stops, remain on board at Osaki Station
- 4. Drop at Shinagawa Station



- 5. At Shinagawa Station, walk towards Tokaido Sanyo Shinkansen (Hikari Line), broad Hikari Train ONI Y
- Drop at Shin Osaka Station, walk 3 minutes to Midosuji Line (towards Nakamozu)*
 *may need to buy ala carte pass



7. Get off train at Shibsaibashi Station



From the closest station (Shinsaibashi Station)

Turn right after leaving Exit 5 of Subway Midosuji Line Shinsaibashi Station.



Turn left at the first intersection.



After heading straight for 80 meters, the hotel is on the right-hand side.



You have arrived at Hotel Code

Confirm Route

Print Access Guide

Check in Hotel in Osaka at

Hotel Code Shinsaibashi

1-16-30, Higashishinsaibashi chuo-ku osaka, Namba, Osaka, Japan 542-0083 Hotel Code -ホテルコード心斎橋-

〒542-0083 大阪府大阪市中央区東心斎橋 1 丁目16-30

• TEL: 06-6243-7000

Exploring Dotonburi

Visit the 7 storey, 24-hour entertainment complex Round 1 Stadium Address: 1-3-1, Namba, Chuo-ku Osaka-shi, Osaka

Takoyaki Ebisu Bridge

Yakiniku M Dontonburi - eat Matsusaka Beef

DAY FIVE (22nd July SAT)

Family Mart Okonomiyaki Shinsaibashi suji (shopping)

Beef Katsu (random shop)

ROUND ONE Arcade again

Original Osaka Ramen Supper

DAY SIX (23rd July SUN) - Market

Kuromon Ichiba Market (Black Fish Market)

Address: 2 542 0073, 2 Chome-4-1 Nipponbashi, Osaka Prefecture 542-0073, Japan Take the Subway to Nippombashi Station, take Exit 2, and walk for about 2 minutes, veering to the left, and you'll be at the market. Alternatively, it's also very close to Namba, and just a 5 – 10 minute from Namba station as well.

Opening hours: 8 am - 5 pm

Oyster, Sea Urchin!!

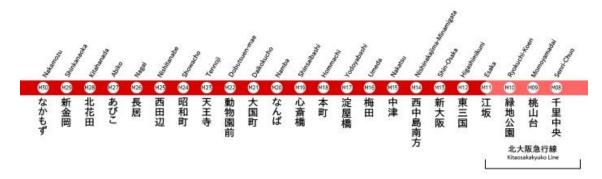
HONEY DEW Japanese Strawberries Ichigo Mochi

DAY SEVEN (24th July) - Nara Deer Park

DIRECTION:

To Nara Deer Park

- 1. From Hotel Code walk to Shinbsaibashi Station
- 2. Take Midosuji Line towards Nakamo



- 3. FOUR stops later, drop at Tennoji Station
- 4. Walk 1 minute, change to Yamatoji Line
- 5. Take train towards Nara, 6 stops later alight.
- 6. Walk 25 minutes to Nara Deer Park



Yamatoji Rapid Service is the fastest local train that is operated between Osaka (=大阪) and <u>Nara</u> (=奈良). Can Use JR PASS

JR Namba > Imamiya > Shin-Imamiya > <u>Tennoji</u> > Tobu-shijo-mae > Hirano > Kami > Kyuhoji > Yao > Shiki > Kashiwara > Takaida > Kawachi-Katakami > Sango > Oji > Horyuji > Yamato-Koizumi > Koriyama > Nara > Narayama > Kizu > Kamo

Take Bus 2 from JR NARA STATION to NARA DEER PARK*
Take Bus 1 back from Nara Deer Park to JR Nara Station

At Tennoji Station on our way back to Shinsaibashi, Beside 7 eleven there's Rikuro Ojisan no Mise, Namba Honten - Cottony, Fluffy Cheesecake

DAY EIGHT (25th July) - Off To Kyoto

TAKES 2 HOURS

Check Out Hotel Code

Go Kyoto

DIRECTION:

- 1. Walk from Hotel Code to Shinsaibashi Station
- 2. Take Midosuji Line and drop off at Yodoyabashi Station
- 3. Walk towards Keihan Main Line & take train towards Demachiyanagi Station.
- 4. 10 stops later, you arrive at Sanjo Station.
- 5. Walk 5 minutes and you arrive at Royal Park Hotel The Kyoto.

Check in Kyoto Hotel:

Royal Park Hotel The Kyoto

Higashi-hairu, Kawara-machi, Sanjo-dori, Nakagyo-ku, Kyoto, Japan

****RESERVATION FOR EGG RESTAURANT AT 5:15PM!!!*****

<Our rules>

1. Your time is an hour

2.Delayed 15 mins automatically canceled

3. The location of kichikichi (604-8017 Kyoto nakagyouku zaimokucho 185-4)

Fushimi-Inari-Taisha Shrine

(optional Arashiyama Bamboo Grove)

DAY NINE (26th July) - Return to Tokyo

Picnic by the river

Check out Hotel in Kyoto Return to Tokyo [At least 4 hours]

DIRECTION:

- 1. From Hotel, walk 4 minutes to Sanjo Station
- 2. Take Tozai Line towards Uzumasa-Tenjingawa
- 3. 2 stops later, alight at Karasuma Oike Station
- 4. Walk 1 minute to take Karasuma Line towards Takeda Station
- 5. 3 stops later, reach Kyoto Station [260 YEN]
- 6. At Kyoto Station, take Shinkansen to Tokyo Station
- 7. At Tokyo Station go to Yamanote Line, for Ueno/Ikebukuro (counter clockwise)
- 8. 2 stops later, alight at Akihabara Station
- 9. Walk 4 minutes, reach APA Hotel Akihabara Ekimae

Check in (Tokyo Hotel) APA Hotel Akihabara Ekimae

Maid Cafe Gundam Cafe

DAY TEN (27th July) - JR Pass expires

Yoyogi Park Meiji Shrine

Eat Scallops & Otoro

La Mere Poulard (Chiyoda)
Press Butter Sand (BAKE) Souvenirs

Don Quijote

DAY ELEVEN (28th July) - Otaku paradise

Explore Akihabara Camera shops, Tech shops etc.

DAY TWELVE (29th July SAT) - Free & easy

Free & easy Pack luggage

Pokemon Centre Tokyo Sky Tree

Sumida River Fireworks at Sumida River Tokyo***

Date: July 29th, Saturday, 2017

Time: 19:05 - 20:30

Number of Fireworks : 9,350 + 10,650 = 20,000

Nearby Station: Asakusa Station on Tokyo Metro Ginza Line, Toei Asakusa Line, Tobu

Skytree Line and Tsukuba Express Line

DAY THIRTEEN (30th July SUN) - Go back to Singapore

Check out 6AM - Take train to Narita Airport

Be at airport by 10AM Flight at 1:30PM

DIRECTION:

- 1. From APA Hotel, walk to Akihabara Station
- 2. At Akihabara Station, take Yamato Line to Nippori Station
- 3. At Nippori Station take Keisei Skyliner to Narita Airport Terminal 2