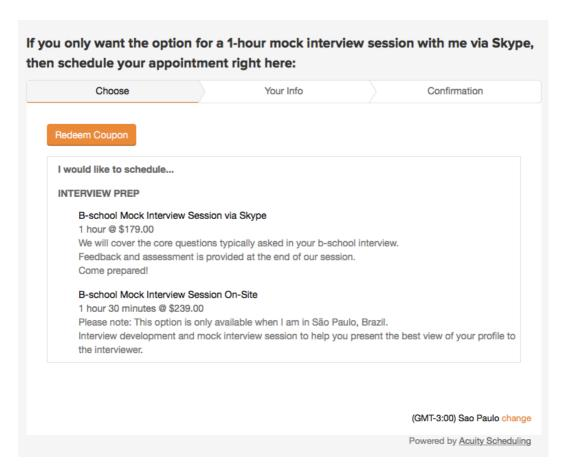


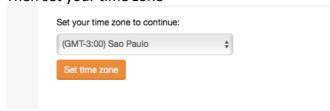
All right, let's do this the right way! Some of you have asked me how to go about selecting the each of the options. So, here's a step-by-step guide.

Go to the website: www.yourmbainterview.com

If you would like to only order the **Mock Interview via Skype** (60 minutes), then scroll down until you see this scheduler:



- 1. Select the first option (B-school Mock Interview Session via Skype)
- 2. Then set your time zone



3. Select the date and time of your convenience

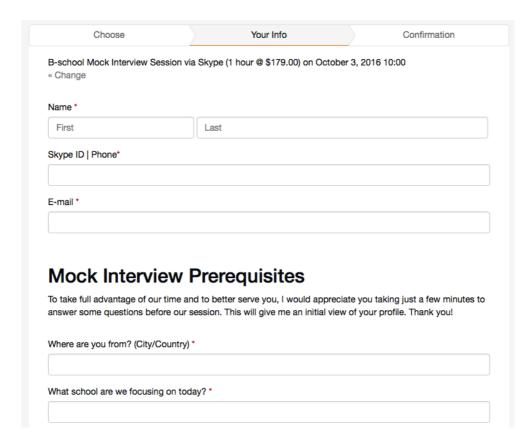


4. Click CONTINUE



- 5. Enter your information and fill out the form

 *Please fill out the form in the most detailed manner possible.
 - *Please fill out the form in the most detailed manner possible that way we can take better advantage of your time during our session!



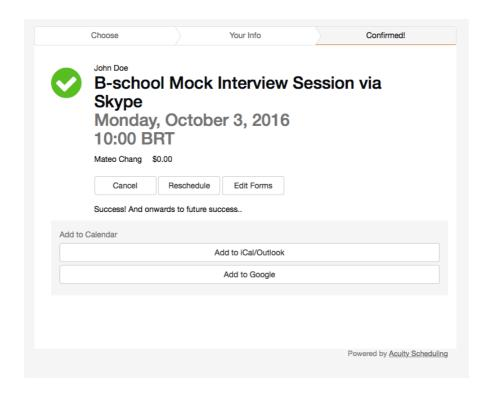
After you have filled out your form, click on REDEEM COUPON if you have one



Enter code, click APPLY, and select method of payment (Credit Card or PayPal)



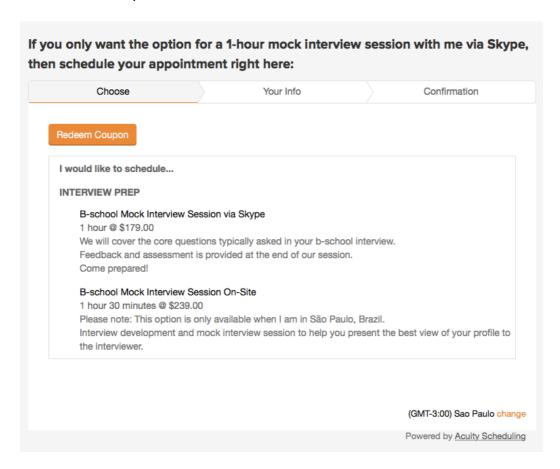
8. Once payment is confirmed, you will receive a confirmation page and an email



9. Add the session to your calendar and you are good to go!

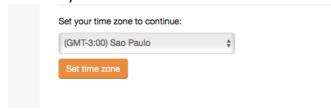
*IMPORTANT: Please ask your admissions consultant for code: MIS, if you are selecting this option and you will receive a discount!

If you would like to only order the **Mock Interview On-Site** (90 minutes), then scroll down until you see this scheduler:



- 1. Select the **second** option (B-school Mock Interview Session On-Site)

 *remember this option is **only available** when I am in São Paulo, Brazil
- 2. Then set your time zone



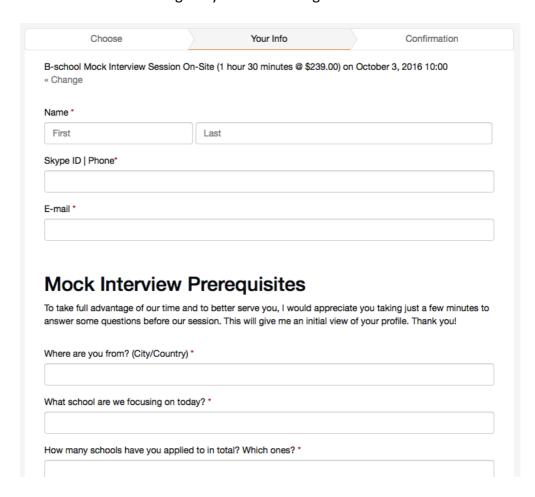
3. Select the date and time of your convenience



4. Click CONTINUE




5. Enter your information and fill out the form *Please fill out the form in the most detailed manner possible – that way we can take better advantage of your time during our session!



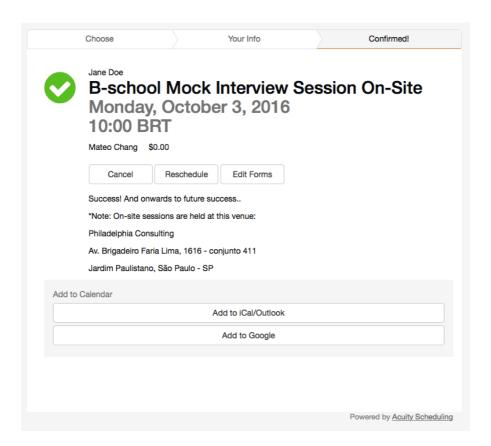
After you have filled out your form, click on REDEEM COUPON if you have one



Enter code, click APPLY, and select method of payment (Credit Card or PayPal)



8. Once payment is confirmed, you will receive a confirmation page and an email



9. Add the session to your calendar and you are good to go!

*IMPORTANT: Please ask your admissions consultant for code: MIO, if you are selecting this option and you will receive a discount!

If you would like to purchase the online course ONLY – no mock interview, then click on any one of these green buttons you find scrolling through the page:





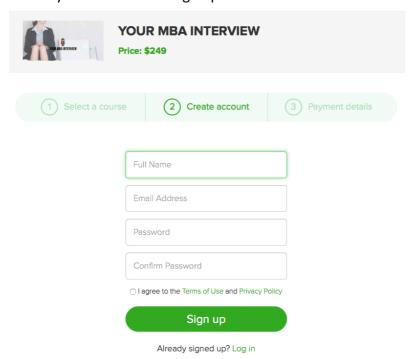
And select the first option, Your MBA Interview Course, and click on ENROLL

Get started now!

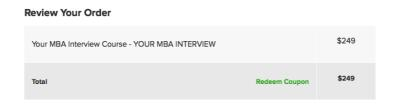
o	Your MBA Interview Course	\$249
	This gives you full access to my online course	Enroll
	Consider this: students on average sign-up for at least two 1-hour interview development and mock interview sessions. This gives you a 35% discount with 5 more hours of information that would allow you to fully prepare for your interview <u>without having to hire a coach</u> . If you take this course, but would still prefer to double check, then select the TOTALLY PREPPED bundle option, which includes a one-hour mock interview session with me.	
0	Totally Prepped Skype Bundle - BEST VALUE!	\$349
	Full access to this course, PLUS a 1-hour mock interview session via Skype with	
	me	
0	Totally Prepped On-Site Bundle - BEST VALUE!	\$399

Do NOT Miss Out On This - Enroll Today!

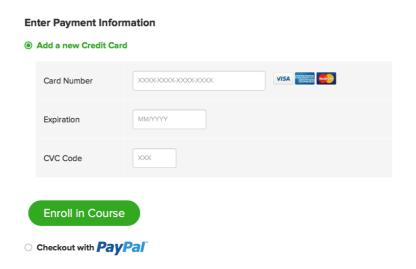
1. Create your account and sign up



2. If you have a coupon code, click on **REDEEM COUPON** (in green)



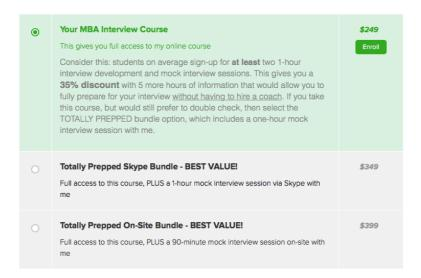
3. Select Payment and click on **ENROLL IN COURSE**



Now, you are ready to go! Be sure to contact your admissions consultant and ask for COUPON CODE: **OC**

To select either of the BUNDLES, **Totally Prepped Bundle (Skype)** or **Totally Prepped Bundle (On-Site)**, simply SELECT that option on the same enrollment screen as the online course

Get started now!



Do NOT Miss Out On This - Enroll Today!

Follow steps 1 through 3 above.

If you are purchasing the **Totally Prepped Bundle (Skype)**, ask your admissions consultant for COUPON CODE: **TPS**

If you are purchasing the **Totally Prepped Bundle (On-Site)**, ask your admissions consultant for COUPON CODE: **TPO**

*This bundle is **only available** when I am in São Paulo, Brazil

Once you have enrolled successfully, you will receive a **UNIQUE** link via email where you will be able to schedule your session. It normally takes a day or two once your order and payment have been **fully processed**.

"But, why is this so expensive?"

I get this question once in awhile. Ok. I understand that for something as simple as a mock interview, it may appear to be costly. But is it really that simple?

True story.

Recently, I had a case where two close friends had applied to Columbia and London Business School. Similar profiles, similar GMAT and TOEFL skills, different backgrounds and upbringings. Cool. Both were invited for their interviews to both schools. Coincidence? No. I am certain those schools were interested in both candidates equally. Otherwise, one or both would NOT have received their invitations.

They both consulted my interview course and while both thought it was expensive, only one of them purchased a BUNDLED package. We covered his content and his ability to create rapport. We dove deep into the matters that b-schools prioritized in his profile. We developed our spider web and set a clear picture of what the school should expect from his contributions.

Guess which one got ACCEPTED into BOTH schools? And guess which one got DINGED in BOTH? True story.

Now, consider the following. The friend who was dinged spent the same amount of time and money (investment if you may) throughout the entire application process. Not to mention the application fees and of course, future expenditures with tuition and housing should he had been accepted. The price of my course in only A FRACTION of what that friend spent and would spend.

BUT! That's not even the worse part. He actually wasted all that time and money to gain the experience of a DING! I feel bad for him, genuinely. He will have to spend another year to reapply and spend more money, and I haven't a doubt in my mind that he will be purchasing this course when the time and if the invitation comes again in the future.

Don't let that happen to you. You deserve better, and you deserve the BEST. I'm not saying that I can guarantee your acceptance. I am telling you that at least you will certainly be ahead of the pack. You WILL cause a lasting impression. You WILL have the admissions committees thinking about you.

The interview process is an **EXTREMELY huge part of your process**. Do you really want to *RISK IT ALL*? Here? Now? After an entire year or more of sacrifices and hard work? That's on you.

Furthermore, this pricing is at the upper tier, I admit that. But there are some good reasons for this.

First, apart from the two years of intense research and hard work I put into building this, the information I provide is NOT for EVERYONE. Because, if it was provided for

EVERYONE, then how do you differentiate yourself over every one else who is saying the same thing? Sure, I'd love to scale this product. But honestly speaking, I think offering this course at a lower price would only decrease the value of **YOUR** interview. I'm not trying to be elitist or a separatist. No. What I am doing is offering an **EXCLUSIVE PREMIUM** product and service for those who are truly COMMITTED to their calling, to their purpose. When a person commits, there's no stopping him/her from achieving their dream. And no price is too high when it comes to ensuring you have an edge over your competitors in your application pool. How badly do you want your MBA? Well, maybe not as much as your competitor..

Finally, let's do the math.

60 minutes on Skype costs USD 179

90 minutes On-site costs USD 239

On average, students to purchase either three Skype interview sessions with me (total: USD 537), or two on-site interview sessions (total: USD 478)

The course alone costs USD 249

Purchasing the course and one Skype session separately would total: USD 428 By purchasing Bundle on this option, you actually SAVE USD 79

Purchasing the course and one On-Site session separately would total: USD 488 By selecting the Bundle on this option, you SAVE USD 89

Either bundle options will still come out to be cheaper than the average amount of interview-only sessions students tend to repeat. Furthermore, some of MY competitors charge a full USD 300 PER HOUR of Skype! Feel free to fact-check this. Go for it, and then come back. I'll be here waiting.

IMPORTANT!!

Please contact your admissions consulting office for your discount code!

IF you didn't hire an admissions consulting office to help you on your application journey, then don't worry. I DID NOT FORGET ABOUT YOU!

I also have an **Affiliate** program set up for this. What this means is the following: You set up an Affiliate account (I will help you). I give you a **UNIQUE** sales link. You share that link to your friends or people you know who are applying. For every purchase they make from ANY of the services offered, you make 25% commission.

TWENTY FIVE PERCENT. In your pocket. No limits to how many you can sell or recommend. That's all on you. If you sell this course to four people, that means your course is fully paid off. Free. Boom.

Email me for further details and I can walk you through this sign up process.