Sexual Offenses among men born in Sweden and abroad

AN ORGANIZATION STUDY

Content

Introd	uction	4
	Preface	4
	Dedication	4
	purpose	4
Sum	mary	5
Glos	sary	7
Gene	ral statistics on crime	11
	The most common crimes	11
	rape Categories	11
	Judges per year	12
	Demographic change of sex offenders	13
	Percentage of Swedes and foreigners each court district	15
rape	s	16
. apc	Country groups' share of rape	19
	Country groups factor of rape	20
	Complete lists of country groups factor of rape	22
	group actor of committy groups actor of app	
	Penalties for rape	23
	Penalties of child rape	24
	The residence status of offenders convicted of rape	25
	Expulsion as part of the sentence for rape	26
	Proportion of Swedish and foreign rapists each court	29
	district	
	Proportion of Swedish and foreign child rapists each court	30
	district	
	Categories of rape	31
	Categories of child rape	33
sexua	al molestation	35
502141	Country groups' share of sexual molestation	35
	The victim of sexual assault	36
	Country groups factor for sexual assault	37
	Full list of country groups factor	38
	The residence status of offenders	38
	Expulsion as some of them	39
	Penalties for sexual assault	40
	Categories of sexual molestation	41
	Categories of sexual molestation by Region	42
	Country Groups split on the type of molestation	43
	category	

rapes	44	
Country groups' share of rapes	45	
Country groups factor for rapes	46	
The residence status of offenders	46	
Court Areas with the highest number of rapes	47	
Type of assault rape divided the country group 48		
group Rape	49	
Country groups' share of gang rape	49	
Country groups factor for gang rape	50	
Country groups residence status for gang rape 50		
Court Areas with the highest number of gang rapes	51	
Type of gang rape divided by country group	52	
Attempted rape	53	
Expulsion as part of våldtäktsförsöksdom	55	
Penalties for rape attempt	56	
Type of attempted rape divided the country group 57		
sexual coercion	58	
adopted offenders	59	
gay Rapes	61	
Country groups' share of homosexual rape	61	
Homovåldtäkters share over time	62	
Court Areas with the highest number of homosexual rape	63	
Type of homosexual rape divided into courts	64	
Type of homosexual rape divided the country group	64	
Prostitution	65	
Country groups' share of the doomed	66	
The plaintiff in procuring	67	
Country groups factor for prostitution offenses	68	
The residence status of offenders	69	
Expulsion as part of koppleridom	69	
Penalties for prostitution offenses	70	
Type of crime divided the country group	71	
other sexual offenses	72	
Less rape	72	
Child pornography offenses	72	
Exploitation of children for sexual posing	73	
Sexual exploitation of children	73	
Sexual abuse of children	74	
about the survey	75	
Conclusion	79	

Introduction

Preface

In January 2017 announced former migration minister Morgan Johansson (S) to the governments is not going to give Crime Prevention Council (BRÅ) the task of developing fresh statistics on criminals descent. This despite the fact that it's been over a decade since the last reporting ten and Sweden's demographics changed dramatically since then. Regerinens unwillingness to produce official statistics sowed inspiration to study I now completed. I got more inspiration of Police Peter Springares acclaimed Facebook Post following month.

In the following months, I wondered which would be the best approach, and in May I started to collect judgments. As the study progressed, I published two articles, which can be viewed as preliminary studies. I felt quite satisfied after the second article, but the knowledge they will not drop the idea that I wanted to get a complete picture of the situation, which became an ambition to study all criminal sexual offense convictions in Sweden for the past five years. I had the preliminary known it was going to be over four thousand judgments, I probably would have given up, but by working methodically every day, I came to a complete cataloging the end of September. I added the following month at statistical runs in the database and writing lyrics.

Dedication

I want to dedicate the survey to the staff at the Swedish district courts and the operators on the Swedish Tax Agency, who put countless hours of my requests. Their silence acting in offentlighetsprincipens service strengthened my faith in both law and democracy.

purpose

The aim is to give an overall picture of the provenance of convicted sex offenders in Sweden during 2012-2017 to show the differences between the country groups, to show trends over time and to confirm if many spontaneously think about foreigners and sex crime really does. I, who conducted the survey, a Sweden Democratic approach and does not claim to be impartial, however I do claim that the source data are consistent with reality and are statistically significant.

While BRÅ report on crime by foreigners studying the background of people *suspects* for the crime, seeing this survey only to persons *sentenced* for sexual offenses by the Swedish courts. There is therefore in my view no scope for interpretation of the various factors that criminologists often want to discuss because each case is assessed by the court and the accused was found guilty.

In addition, deep dive this survey in the statistics compared to Council for Crime Prevention report GE nom to make country of origin and type of crime, including regarding persons born in Sweden with one or both parents born abroad. Otherwise, it is easy to get a distorted view when a cate- gory as "born in Sweden with a foreign-born parent" does not differentiate between someone with a Norwegian mother and someone with Ugandan father to take a theoretical example.

The survey is structured so that it begins with an overview image, then studied the results in more detail and then take up other topics.

Summary

It summarizes the main conclusions of the investigation of short factual pieces.

Overall sex crime

- The proportion of Swedish men with two native-born parents convicted of sex crimes have, in proportion to other groups declined since 2013, and sjunkt sharply in the past two years.
- Afghans convicted of sex crimes has proportionally increased sharply since 2015; 2017 is almost every tenth convicted sexual offender Afghan.
- Despite an explosion in the reception of Syrian men commit the more than one-third as many sexual crimes that Afghans.

coarse rape

- Men with non-European descent commits 84% of coarse rape; Swedes comes in fourth place in the number of individuals convicted for that crime, for Afghans, Iraqis and Somalis.
- Country groups with the highest factor / likely to commit rape is in turn Algerians, Afghanis, Tunisians, Moroccans and Palestinians.
- Nearly two out of three rough rapes committed by asylum seekers or men given a residence permit (not counting EU citizens). Every fourth rape committed by first or second generation immigrants.

rapes

- Men of European descent are committing fewer assault and gang rape than men with origins from all other regions.
- Swedish men with two native-born parents have committed 4.4% of rapes in the past five years.
- Most rapes in terms of individuals committed in the order of Somalis, Eritreans, Algerians, Iraqis and Gambians.
- Country groups with the highest factor / probability of committing assault rape are Algerians, Kenyans and Gambians.
- Most rapes are committed in Stockholm, Hudiksvall and Eskilstuna. Malmo comes first on the 8th and Gothenburg on the 17th.

group Rape

- 90% of gang rapes are committed by men with non-European derive income. Every fourth rapist who acted in the group are Afghans.
- Swedish men with two native-born parents have committed 6.7% of gang rapes in the past five years.
- Most rapists who acted in the group have been convicted in Ystad, Eksjö and Uppsala. Gothenburg is in 11th place, Stockholm 16th and Malmo 21st.

sexual molestation

- Foreigners harasses sexually Swedes to a much greater extent than other foreigners, in the investigated cases in which the plaintiff is not confidential.
- Nicaraguans, Algerians, Afghans and Palestinians have the highest factor / likely to commit sexual molestation.
- Half of those convicted of sexual molestation punishable only by fines. 91% of sentenced avoid prison.
- Men of European descent are committing the greatest extent other forms of sexual assault than tafsning. More than three-quarters of Africans convicted of sexual assault have been groped.

Prostitution

- Most convicted of pimping, 57%, are Romanians. It sentenced more than twice as many Romanians for pimping than Swedes.
- The majority of the victims of procuring foreign women from the same country as the coupler.

gay Rapes

- The proportion of homosexual rape of total rapes has risen dramatically since 2015. The past two years, every ten rapist convicted of raping another man.
- The past two years have rapists that group raped men become by far the most common category of homosexual rape.
- Gang rape against men is 85% committed by Afghans and 15% of Iranians.

Other

• Adopted men - from almost any country groups - sex offenders more often than not only the Swedes, but also non-adoptees from the same group of countries.

Glossary

To avoid unnecessary repetitions of each chapter summarized this use of terms in the survey.

Bibrott - Judges are categorized by the most serious sex offense. Convicted bibrott are re- dovisade in the source data, but is not included in the survey as they would give a skewed representation in relation to convicted offenders. Bibrott have a big impact on the condemned penalty. Therefore, the statistics on sanctions only reliable for the main offense as the lowest common denominator. *Example:* One can be sure that a number of rapists sentenced to two years in prison, while those who are sentenced to three years in prison may also have been convicted of other crimes that draws up the penalties imposed value. Sentencing is complex because it is influenced by many factors. It would be difficult for an outsider to investigate criminal in detail in a way that would provide meaningful statistics and therefore take this examination only the penalty at a superficial level.

Factor - Percent offenders convicted of a specific crime divided by the male population percentage of foreign born. *Example:* Moroccans constitute 3 105 offenders convicted of gang in this investigation, corresponding to 2.86% of breaking. They also constitute 0.57% of men living in Sweden who were born in another country. 2.86 / 0.57 gives a factor of 5.02. Swedish men, defined as men born in Sweden with two native-born parents, represents 69.23% of all men living in Sweden, and factor in the example becomes 0.10. Current population figures published by Statistics Sweden. I single out groups with few perpetrators Factor chart due to statistical uncertainty.

Regions - One-handed man's broad cultural geographical provenance. It can be Europe, Asia, South America, the Mena (Middle East / North Africa) and Africa (sub-Saharan). Unclear cases are reported separately when they occur. Regions are used to give a quick overview.

The regional breakdown is in most cases obvious, but some cases may be mentioned for the sake of clarity. Europe includes in this context, except Sweden, although countries can be said to belong to the European cultural sphere such as the US, Canada and Australia. Afghanistan belong to Asia, Pakistan and Turkey to Mena. South America comprises in this context, Central America, Mexico and Cuba. There is also a vague category, which besides men from the unknown land also includes those with two foreign-born parents from different regions as well as a few from the West Indies who could not sort in the region. There are men whose country is not possible to state but rather the region, such as men with one parent born in Palestine and a native of Iraq.

The division is to some extent a subjective question but I have tried to make it as transparent as possible. It is possible to divide the regions into more categories with tighter criteria but I prefer to present few regions combined with detailed statistics for individual countries. It is namely to reason back and forth on Mexico to be counted for the region South America or Australia to the region Europe, but whatever had regional statistics barely changed barely a thousandth as very few perpetrators are from those countries.

Regions charts do not differentiate between offenders who are born in Sweden with an output kingdom born parents, but they counted for the foreign parent's descent. Initially, one might think it gives a misleading proportion but in these cases the perpetrator lends its foreign-born parent representation in the demographics. *Example:* Sentenced an offender to an Iraqi father and Swedish mother, it means still that the offender's father is listed are

SCB statistics that foreign-born. Of counting does not remove the error altogether, but since the SCB does not report what country a person of foreign-born parents come from, there is no better alternative.

In-depth statistics on residence status recognized male with a foreign-born and native-born parent separately.

The residence status - Describes the shape of the right convicted perpetrator men have to be in Sweden. The status does not say anything about the perpetrators descent, however, says a lot about the difficulties ten to get the expulsion request granted. There are four forms of foreign nationals and five of the Interior in the survey.

Foreigner - A foreign national who is not registered population in Sweden and has no special right to stay here. Most are illegal, either because they have stayed despite the expulsion order or by being taken to Sweden without applying for asylum or any other regulatory contact. Some are best described as tourists.

Immigration law makes no exceptions for any country doomed from. There are examples of both a Norwegian deported and a British citizen who was sentenced to deportation to prevent that, he settled in Sweden after serving his sentence.

Asylant - An asylum seeker foreigner who has a temporary right to stay in Sweden during the period of investigation. They are easy to distinguish because they have called the coordination number, which resemble personal but the last digits of the birth date is the 31st

UHT - Foreigners are given residence permits. They are distinguished by their social security number without Swedish citizenship. Most have sought asylum but there are also other forms such as work permits.

EU / EEA - An alien who is a national of an EU or EEA country, giving them the automatic right to stay temporarily in Sweden for work or study.

Immigrant - A foreign-born man who has been given Swedish citizenship.

Two foreign parents - It is known as second generation immigrants, where the offender is born in Sweden (or arrived as young children) whose parents were born abroad.

A foreign parent - An offender who was born in Sweden with a parent born in Sweden and the other abroad.

adopted - A foreign-born man who adopted to Sweden, almost always to two parents born in Sweden. According to Statistics Sweden count this group of foreign-born in their population and are sometimes for a very large proportion of those born in a particular country; South Korea is a good example.

Two home parents - A man born in Sweden whose parents were also born in Sweden. Country Group Swedes in this study refers to this status, while other studies gladly take more categories to dilute the crime statistics for people with partial or total foreign origin.

rape Category - A definition of how a rape carried out. For rubric rape are three main categories: Classic, rash and Assault. Relevant case is categorized further as the Group or Homo. Of child rape are also the categories Children and statutory to distinguish children and teenagers in the statistics. Stats rubriceringar does not take into categories, but the categories are only used for the deeper analysis of the statistics.

Classic - The prevailing paradigm of rape of a man by force, restraint, coercion and / or threats to compel the sexual acts against the victim's will. It is the enkilt common category of rape.

Eliminated - A type of rape that started when the victim was defenseless of sleep, alcohol, drugs or medical causes and either completed, under the conditions or arrested when the victim revived. If the rape continues GE nom restraint so after the victim woke counted instead as a classic.

Assault - A narrowly defined category, where both perpetrators and victims are completely unknown, and there was the rape directly or close to the time for the meeting and also took it through restraint, threats and / or violence. The basic criterion is that there is a category of rapes that are impossible to guard against. If in doubt, I have cat- goriserat rapes classic to follow the prevailing paradigm of assault rape as when a foreign offender attacking a woman on a forest road, pulling her into the woods and perform sexual intercourse by force or restraint.

Group - When more than one perpetrator together and in concert rape victim. There are gray areas where the two perpetrators parallel raped different women at the same time, or when offenders "take turns" raping a woman alone in a secluded place without consensus. To follow the prevailing paradigm of group rape, in which a man holds a woman while the other rapes her and they then switch places, I have not categorized the gray area cases gang rape.

Homo - rape where the perpetrator and victim are the same sex. The category is not suckler nad saying anything about homosexuality in general. Gay Rapes say no more about gay than other rapes says about heterosexuals. On the contrary, it appears this type of rape often involve domination and humiliation than gärninsmannens sexuality. This is especially true for the further sub-categories Group and Assault.

Statutory - A svenskifiering the estab- lished American expression Statutory,

which means voluntary sexual action-is between people in their early teens and those over fifteen. It appears that older men and girls in their early teens having consensual sexual acts with each other, but the vast majority of these were for guys in their late teens who had mutual sex with young girls. Some cases even 15-16 year old guys who had sex with 12-year-olds, but where the line is drawn to the guy's age to the category- wise to count as legal.

Helsingborg District Court sentenced a Swedish man to five years in prison for having voluntary sexual intercourse with her partner's daughter from the time she was 14 years old.

> Helsingborg TR B 3400-16, 2016-10-05

A few weeks later, the same District Court sentenced an unaccompanied Afghans to have paid a 13 year old girl to sleep with him. The Afghan, who have claimed to be 15 years, received the sentence for young offenders.

> Helsingborg TR B 3918-16, 2016-10-26

Example: A few Roma "married" when the girl was 12 years old and the guy was in the upper

teens. After his conviction for rape of a child dropped the couple was still "married" and had brought their own children.

The most distinctive of statutory rape is precisely voluntariness and reciprocity, and the incipient sexual maturity that comes with adolescence. Overall, it is far less damaging psychological impact on the person than when the sexual acts are not voluntary. The adverse impact on the young person is considered by most to rise as the offender's age. It seems reasonable to believe that it is more harmful for a 16-year-old guy to be branded for life with the judgment Rape of a child than for a 14-year-old girl to have sex with her boyfriend. I believe there should be room in Swedish legislation for a so-called Romeo-and-Juliet-law where the legal system allows young people aged 13-17 years, for example, have their love life in peace as long as it is based on reciprocity and voluntariness of both parties.

Children - Sexual acts against victims aged 12 years or younger, except for a few cases where the victim was just 12 years and the perpetrator 15-16 years, but not if the offender was 17 or older.

Våldtäktstyp - a definition of the deeds performed. They are in order of either vaginal, anal, oral or finger / object. The type goes after the most serious offense, as an oral rape may also have meant the fingers of the victim's sex and vaginal rape could have meant all other deeds. The ranking is necessary to avoid a large number of categories.

General statistics on crime

The most common crimes

Of the more than four thousand sentences in the survey belong to the main offense in almost every one of the 20 most common classification area. So-called bibrott where such an offender is convicted of both rape and sexual assault, only counts as the most serious offense. The precise distribution of judgments seen in the table below.

Prop	Proportional distribution of all judgments divided in classification										
1 Se	cual assault 38.2% 8 chile	d pornograph	ny	crime	2.3%	15 Pu	rchase of sexual hand- development of children	0.8%			
2 Ra	oe .	14.9% 9 Aggra	vated ra	pe against children	1.8%	16 pro	ocuring	0.8%			
3 Ch	ld rape 10.8% 10 Attemp	ted rape 1 8	%			17 Ag	gravated sexual over- abuse of children	0.7%			
4 sexu	ally The utilization utilization of children	8.1%	11 Ex	ploitation of children for sexual posing 1.7%		18 A	ttempts t. Utilization of children s.posering 0.6%				
5 sex	ual assault against children	3.4%	12 se	xual coercion	1.4%	19 A	ttempted rape against children	0.2%			
6 Purc	nase of sexual service	3.0%	13 Ro	oughly barnporno- chromatography crime	1.3%	20 Atte	empted aggravated violent extraction	0.1%			
7 Aggı	avated rape	2.5%	14 R	ape, less bearish	1.0%		Other	4.5%			

rape Categories

More generally distributed convictions for rape (to adults) in categories according to the following table.

Rape							
Classic	57.8%						
Eliminated 25.9%							
Assault	8.0%						
Group	5.8%						
Homo	2.5%						

Aggravated rape					
Group	66.7%				
Homo	13.5%				
Classic	10.8%				
Assault	9.0%				

Judges per year

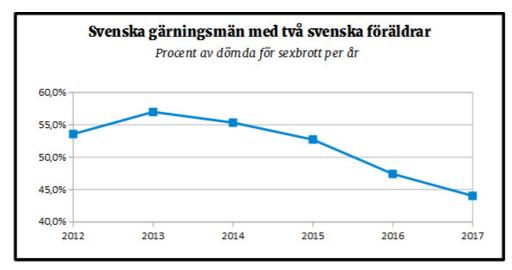
The survey contains a different number of judgments from year to year. The difference is particularly strong for 2012, as criminal convictions discarded after five years, and for 2017 because the survey was done before the last quarter.

Year	Specifically number Ratio	Comp notified traveling sex (BRÅ)
2012 349	8.4%	16923
2013 786	19.0%	17704
2014 813	19.6%	20326
2015 808	19.5%	18057
2016 874	21.1%	20284
2017 512	12.4%	-

The survey does not include all sex crimes convictions even if it was ambition. The explanation is complicated, but explained in chapter *If the survey*. Therefore, you can not make an absolute comparison to reported crimes, according to the National Crime Prevention Council's statistics, but my understanding is that about 5% of reported sex crimes result in conviction.

Demographic change of sex offenders

The Swedish-born male population, with two native-born parents, has remained at a constant level of 3.47 million in recent years. Just as many are born to die and difference are hundreds of individuals. However, this male population share of offenders convicted of sexual offenses has fallen sharply in recent years. There is a dramatic difference from 2015 onwards. From a level of 53-57%, the level in recent years has dropped to 44-47%. The trend is a clear effect of migration disaster, which grew in strength during 2014 to explode during, 2015.



The number of non-European men living in Sweden has risen steadily over the years, The exception syriers meteoric rise.

The percentage of those convicted of sexual crimes differ from demographics. The group of Afghan men have

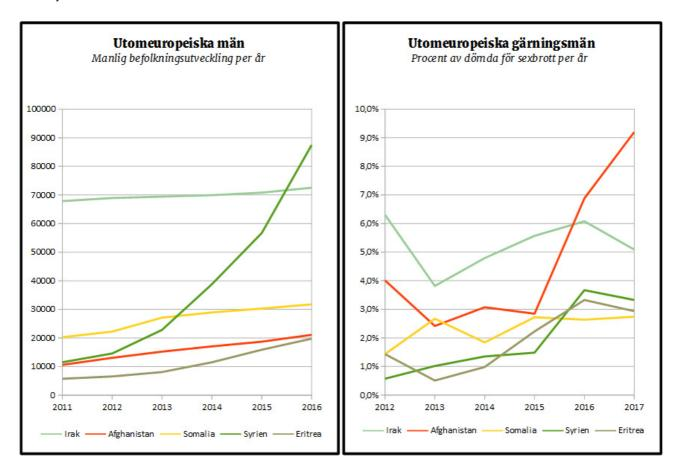
increased almost linearly while the number convicted of sex crimes soared. However, not the number of convicted Iraqis and Somalis percentage increased more than can be explained by the increase in population. The amount in this case is always 100%, so the increase in Afghan offenders does not automatically mean that such Iraqis and Somalis committed fewer sex offenses.

The table shows figures for indoor and overseas groups with the most doomed input divider while the charts on the next page shows the development of overseas groups.

Proportional distribution of the country groups of all judgments									
Europeans		non-Eu	non-Europeans						
Sweden Jugosl. Finland, Romania	a, Poland	Iraq	Afghan.	Somalia, Syria, Eritrea					
2012 53.6% 1.4% 4.9% 2.9%	1.1%	6.3% 4.	0% 1.4% 0.6%	1.4%					
2013 57.0% 2.7% 3.2% 1.0%	1.0%	3.8% 2.	4% 2.7% 1.0%	0.5%					
2014 55.4% 3.4% 1.7% 1.8%	1.0%	4.8% 3.	1% 1.8% 1.4%	1.0%					
2015 52.7% 2.7% 3.1% 0.7%	1.4%	5.6% 2.	8% 2.7% 1.5%	2.2%					
2016 47.4% 1.8% 2.2% 1.8%	1.1%	6.1% 6.	9% 2.6% 3.6%	3.3%					
2017 44.0% 3.1% 1.0% 1.0%	0.6%	5.1% 9.	2% 2.7% 3.3%	2.9%					

The charts show the evolution of population and condemned by country in recent years for the largest overseas groups. They are a visualization of the table on the previous page.

While the group of men born in Afghanistan has increased at a steady pace the Afghans share of convicted sex offenders soared from 2015 onwards. This may indicate differences in which Afghans who have sought asylum in Sweden in recent years.



It should be noted that the percentage of each year's participation of a whole, therefore the decline curves are not interpreted as a group commit fewer crimes, but rather that the group's share of total offense falls. *Example:* If Chinese people committing three rapes in 2016 and three rapes in 2017, while Estonians are committing three rapes in 2016 and five rapes in 2017, China's curve point downward for 2017. (In fact, neither the Chinese or Estonians convicted of any crime of rape in this study.)

Percentage of Swedes and foreigners each court district

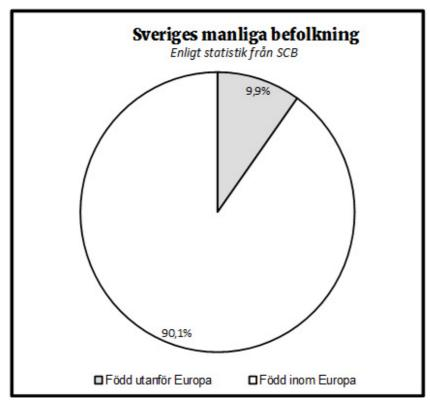
The table compares the proportion of Swedish men with two native-born parents convicted of any sexual offense during 2012-2017 with the percentage of men with foreign backgrounds. Proportionally sentenced most foreign sex offenders in the metropolitan areas of Stockholm, Malmo and Gothenburg - except for Eskilstuna, which thus get past Gothenburg in the list.

Swedish men with two native-born parents make up 69% of the male population in Sweden, according to figures from Statistics Sweden. Only three court areas, Norrkoping, Alingsås and Gotland, reaching thus Swedish men over their share of sex offenders compared to their share of the population.

Data missing for Norrtälje and Haparanda. This list does not distinguish which country a man of foreign origin coming from, but comparable to country groups shares of rubriceringar reported later.

Proportion of Swedish and foreign sex offenders per court area, 2012-2017									
Court Lending	g. Eng.	Court	Lending. Eng.	Court Lending	g. Eng.				
1 Solna	71.4% 28.6% 17 Västma	nland 45.3% 54.7	% 33 Kristianstad 37.0% 6	63.0%					
2 Södertälje	70.9% 29.1% 18 Linköpir	ng	43.9% 56.1% 34 Hu	dksvall	36.7% 63.3%				
3 Malmö	69.9% 30.1% 19 Örebro		43.8% 56.3% 35 Lyc	cksele	36.7% 63.3%				
Stockholm 4 68.3% 3	31.7% 20 Uddevalla		43.1% 56.9% 36 Sk	araborg	36.6% 63.4%				
5 Södertörn 64.2% 35	5.8% 21 Falun		42.3% 57.7% 37 Mo	ra	35.9% 64.1%				
6 Eskilstuna 60.9% 3	9.1% 22 Varberg		42.2% 57.8% 38 Yst	tad	35.6% 64.4%				
7 Gothenburg	57.1% 42.9% 23 Varmlar	nd	42.0% 58.0% 39 Kal	Injar	35.2% 64.8%				
8 Växjö	56.4% 43.6% 24 Ostersu	ind	41.6% 58.4% 40 Um	neå	35.1% 64.9%				
9 Nacka	53.6% 46.4% 25 Halmsta	ad	40.3% 59.7% 41 G	vle	34.5% 65.5%				
10 Eksjö	50.0% 50.0% 26 Boras		38.4% 61.6% 42 Sur	ndsvall	34.2% 65.8%				
11 Helsingborg 49.5%	% 50.5% 27 Lulea		38.2% 61.8% 43 Ha	ssleholm 33.3% 66.7%					
12 Vänersborg 49.2%	% 50.8% 28 Gellivare		38.1% 61.9% 44 No	rrköping 28.9% 71.1%					
13 Jönköping 47.5%	52.5% 29 Skelleftea		38.0% 62.0% 45 Allr	ngsas	28.6% 71.4%				
14 Attunda	46.9% 53.1% 30 Bleking	е	37.5% 62.5% 46 G	tland	21.4% 78.6%				
15 Uppsala	46.3% 53.7% 31 Ångerm	ianl.	37.4% 62.6%						
16 Lund	45.5% 54.5% 32 Nyköpir	ng	37.0% 63.0%						

rapes



SCB's statistics show the lives of five million men in Sweden, of which one tenth were born in a country outside Europe (495,105 of 5,013,347). Had the European offenders committed sexual offenses to the same extent

as overseas thus had the shiny part of the graphics have been 90%.

The figure should not be confused with the 69.23% of men boen- those in Sweden who are born in Sweden with two native-born parents, which in absolute numbers is 3470661 according to the Statistics Office's latest statistics.

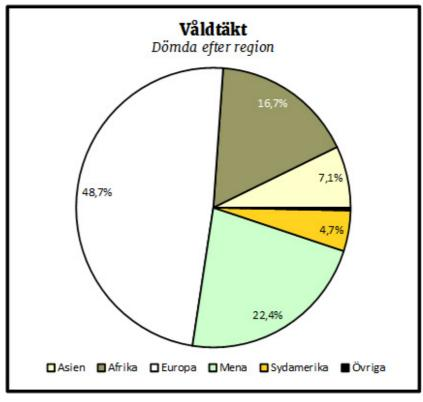
The European group with the largest male population living in Sweden is Jugoslavi- one, followed by Finland and Poland.

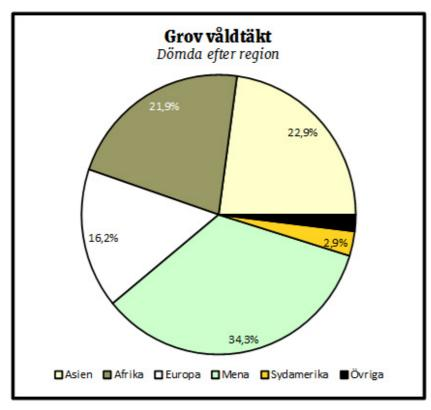
It may be in the public interest interleaved that now live more Syrian and Iraqi men than Finnish in Sweden, according to SCB statistics.

Rape does under the current definition, any unintentional penetration of someone's body with one or both genitals and includes works from the "pulla" a sleeping woman to several men over the falls and group raping a foreign woman during knifepoint - the see- modern judged hopefully that Aggravated rape.

To rub a woman's sex against her will counted as sexual assault with a mild penalty, would the perpetrator inserting your finger a few times, it is rape, and often two years in prison. Courts engaged sometimes the reasoning to determine if

limit has passed and sanctions can vary drastically.





This wide range of differences makes it appropriate to examine the deeds BE preceded by men with different origins, as explained below.

Initially found that five of the six coarse rape committed by perpetrators of non-European descent (84%). There is a lower number than in the pilot study, which showed that when 92% of those convicted of the crime of each except Europeans. The probable the explanation is that

I partly supplemented with several judgments of 2012 and partly controlled judgments against many existing ruling in Appeal. As the investigation

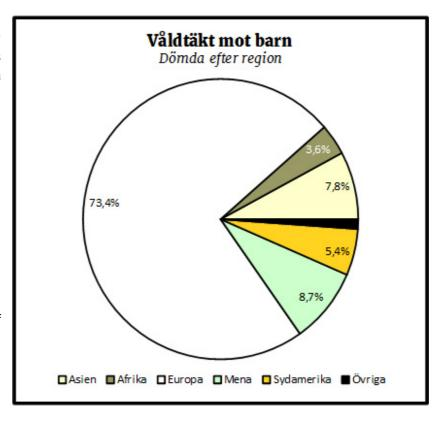
takes its starting point in the convictions can the rulings of the Court of Appeal only lead to either continue conviction or acquittal and the latter cases have been lifted out of the survey.

Child rape rebuilding takes penetrative acts against victims under 15 years old. Unlike the rape of adults do not play the level of volunteerism a key role, since children under the breakout point is not deemed to consent to sexual hand treatments. Is the age difference call

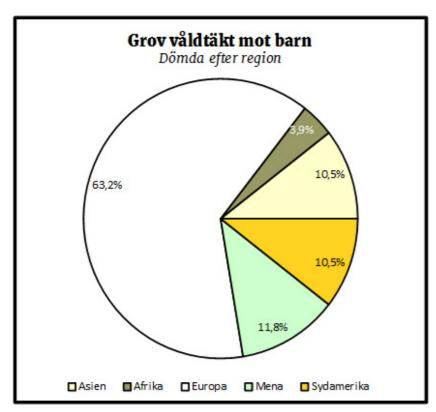
and file entirely voluntary will usually rubric Sexually utilization of children.

Of course covers the heading cation also involuntary actions, what you think of as the classic definition of rape.

It is still worth note that rubric covers everything from a 18 year old guy who has



sex with his 14 year old girlfriend to kindergarten pedophiles who commit vaginal rape of young girls.



Violation of prepubescent victims classified almost always, for obvious reasons, that gross rape of a child. The rough rubric also holds particularly ruthless rape of girls in their early teens.

Even children rape fol- lines pattern of rape adults by percentage deeds istrator with European ancestry are less for the coarse re rubric, however the difference is not as significant as for breach of the normal degree.

Perhaps the biggest difference is that nearly twice as many South Americans convicted of aggravated rape against children compared to the rape of a child of normal rate.

Victor, who migrated here from Bolivia in 1987, borrowing led a relationship with a woman in her late 90s. He began almost immediately to rape her two daughters, who was then 7 and 8 years old. The assaults occurred regularly over many years; Auditors estimated the total number of abuse to a thousand.

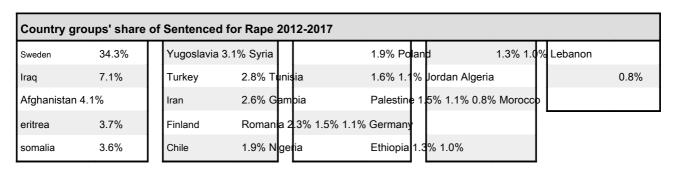
Among others he raped the younger girl ass, which she did, but the rest of their lives, while the big sister at one point became pregnant. One of the girls later tried to commit suicide.

The court went over the actual maximum penalty sydamerikanen and sentenced to twelve years in prison.

Malmö TR B 5241-15, 2015-11-04

Country groups' share of rape

The following table shows the proportion of offenders with a particular lineage of rape crimes. They can be likened detailed versions of the regional charts.



Country gro	Country groups' share of convicted of Aggravated rape 2012-2017										
Afghanistan,	Algeria 22.9%			Colombia	a 3.8% 1.9	9% 1.0% Ethiop	ia Nic	caragua 1.0%			
Iraq	11.4%		Iran	3.8% Fin	land	1.9%		Jugosl.	1.0% Non	мау	1.0%
somalia	Morocco 1	1.49	% 3.8% 1.9%	Kenya Pa	lestine				1.0% Pola	and	1.0%
Sweden	9.5%	-	Tunisia 2.9%	Syria		1.9%	Kuwa	it	1.0% Gre	at Brit.	1.0%
eritrea	5.7%	Ŀ	Turkey	Bulgaria	2.9% 1.09	% 1.0% Sudan I	.ebar	n o n			1.0%

Country groups' share of convicted of child rape 2012-2017									
Sweden	61.7% Ju	gosl.	1.8% 1.1	% Germany (Chile		0.7% Ecuador	0.4%	
Afghanistan 4.	.5%	somalia	1.6% Cd	lombia 0.9%		Iran	0.7% Ethiopia	0.4%	
Iraq	3.6% Den	mark 1.1% No	rway		0.9%	Italy	0.7%		
Finland	2.7% 1.1	6 Lebanon Pol	and		0.9% Nig	eria	0.7%		
thailand	2.0%	Peru	1.1% Sy	ria	0.9% Bol	via	0.4%		

Country groups' share of convicted of Aggravated rape against children 2012-2017								
Sweden	46.1% Bolivia	2.6% Somalia	2.6% 1.3% Moroc	co Uganda				
Afghanistan 9	0.2%, Chile	2.6% 1. 3 % Australia	Poland	1.3%				
Denmark	6.6% Fin and	2.6% Burma	1.3% 1.3% Romai	nia				
Iraq	5.3% Norway	El Salvador 2.6% 1.3	3% Great Brit.	1.3%				
Iran	3.9% Peru	2.6% Cuba	1.3% Syria	1.3%				

Country groups factor of rape

In Sweden live 5.01 million men, according to figures from Statistics Sweden at the 2016 year end. 3.47 million of these are wholly Swedish, defined as those born in Sweden with two native-born parentage; they account for 9.5% of offenders convicted of Aggravated rape in recent years. While living there 21,093 men born in Afghanistan in Sweden; offenders from the group stands for

22.9% of those convicted of Coarse rape.

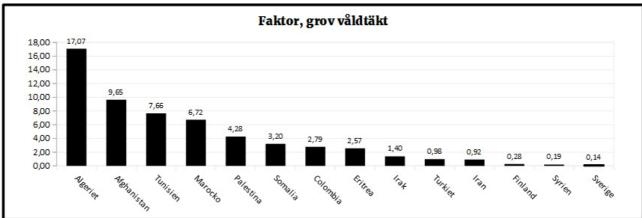
This difference in demographics and row number is best illustrated by groups factor, which is produced by dividing the percent convicted of crimes with community's percent of foreign born. *Example:* Afghan male constitutes 22.9% convicted of Coarse rape and 2.37% of men born abroad; 22.9 / 2.37 gives a factor of 9.66. At the same time wholly Swedish men 69.23% of the total number of men living in Sweden, with 9.5% convicted of Aggravated rape is wholly Swedish men by a factor of 0.14.

Calculation of factor include only groups of countries where there are several men convicted perpetrators, otherwise the indication is misleading. A good example is the conviction of a man from the small African country of Mali; there are only 87 men from that country living in Sweden. The man is therefore itself of one percent of the male population in the group, which would give a soaring factor.

Charts show groups of countries with the highest factor, sometimes including Sweden comparing value. The tables on page then displays all groups that have at least 2-3 convicted perpetrator men depending on how many groups of countries are represented in the statistics.

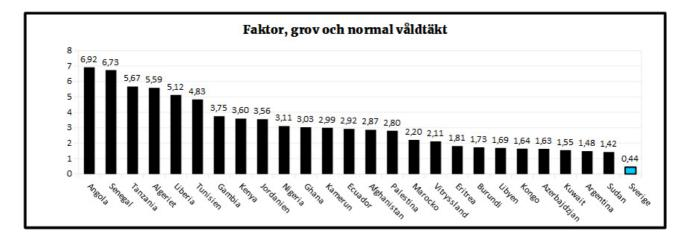
You can see the factor as an indication of how likely you are to a man from a rural group convicted of a crime and therefore impact on sexual statistics of continued migration from those countries. Alternatively the effect of a return migration from the groups would receive.





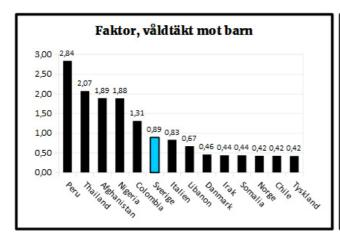
The individual groups of countries most frequently convicted of the rape of the normal level in relation to the size of the group is Senegalese, Tanzanians and Gambians as they most often convicted of aggravated rape are Algerians, Afghans and Tunisians.

Because it is so different the groups with the highest factor in rape and rape of a normal extent it might be interesting to weigh the two classification area, which is not as easy as it sounds when the survey covers more than six hundred rapes and more than a hundred rough rape. The balancing shows that Africans and North Africans are mostly likely to commit rape of adult victims relative to the size of the group. The factor for Swedish men applicable våltäkt are incorporated by comparing the value and placed actually far lower on the list.



Country Groups that proved most likely to rape children differs in several respects compared to other sexual offenses. Men with origins in the two South American countries, Peru and Bolivia, the highest factor for normal level and rough. Swedish men reach a factor of 0.89 for violation of the normal level, the group's highest factor among the most common sexual crimes. On the other hand, it is four times high risk of a Danish convicted for serious crime compared with Swedish men. Neither group, however, is near the top of any list - that is, for example, 3.8 times more likely that a Bolivian commit rape against children than a Dane.

Rape of a child does often, but not always, consensual sexual acts between men and boys in their early teens. Aggravated rape against children can mean both the rape of young teenage girls by force, threat, coercion or restraint and regular pedophiles top grip on young children.





Complete lists of country groups factor of rape

Groups with too few individual perpetrators are not included for reasons of space.

Country groups factor of Sentenced for Rape 2012-2017										
senegal	7.88	Palestine	2.55	Ethiopia	0.95	Swe	den	0.49		
tanzania	6.64	Libya	1.97	Turkey	0.95	Rus	ssia	0.49		
gambia	4.39	Congo	1.92	Romania 0.9	94	Ger	many	0.43		
Tunisia	4.35	Afghanistan 1	.71	Bulgaria	0.94	Finl	and	0.33		
Jordan	4.16	eritrea	1.68	Iraq	0.88	Yug	oslavia (0.32		
Nigeria	3.64	Morocco	1.43	thailand	0.83	Pola	nd	0.28		
Algeria	3.64	Chile	1.23	Pakistan	0.77	Syr	ia	0.20		
Ghana	3.54	South Korea	1.01 US		0.69					
Ecuador	3.42	somalia	1.00	Iran	0.63					
Kenya	3.37	Colombia	0.95 Leba	non	0.58					

Country groups factor convicted of Aggravated rape 2012-2017										
Algeria	17.07	Palestine	4.28	Iraq	1.40	Syria	0.19			
Afghanistan 9.65		somalia	3.20	Turkey	0.98	Sweden	0.14			
Tunisia	7.66	Colombia 2	.79	Iran	0.92					
Morocco 6.72 eritrea 2.57 Finland 0.28										

Country groups factor convicted of child rape 2012-2017									
Peru	2.84	Sweden	0.89	П	somalia	0.44		Poland	0.20
thailand	2.07	Italy	0.83	Ш	Norway	0.42		Yugoslavia	a 0.19
Afghanistan 1.	.89	Lebanon	0.67		Chile	0.42		Iran	0.16
Nigeria	1.88	Denmark 0.4	6		Germany	0.42		Syria	0.09
Colombia	1.31	Iraq	0.44		Finland	0.39	╛		

Country groups factor convicted of child rape 2012-2017										
Bolivia	10.23	Denmark 2	.68	Iran	0.96	Iraq	0.65			
Peru	6.67	Chile	Chile 1.66		0.74	Finland	0.39			
Afghanistan 3.89 Norway 1.24 Sweden 0.67										

Penalties for rape

The tables show the number of penalties imposed by legal classification. In total there are 614 convictions for rape and 94 for rape. Minimum sentences for the rape of the normal rate is usually two years in prison, which is also the single most common penalty of 28% of their sentences. For it can be aggravating and mitigating circumstances. The perpetrator's age is also an important factor in sentencing.

To reach the higher the penalty, it is almost exclusively of multiple rapes, either against the same victim, or against multiple or severe bibrott. The 10-year sentence for aggravated rape included eg coarse involuntary manslaughter, where the victim's husband was killed by robbers who broke into their home. The nine-year sentence for the same classification was the media called "party planner" and "chef" who drugged and raped several young women, which in any case was once gang rape. The third maximum sentence of 8 years 6 months was an isolated incident where the perpetrator ripped home a housing speculator, held her captive in his apartment and raped her brutally for many hours.

Penalties Rape					
Conditional,	6	Sl.uv. 11 months 1		1 year 10 months 2	
Community Service					
Probation	17	1 month	2	2 years	172
Probation,	5	2 months	1	2 years 1 month	1
Community Service					
Rättsps.vård	21	3 months	5	2 years 2 months	8
youth	6	6 months	3	2 years 3 months	34
youth service	9	8 months	2	2 years 4 months	15
Youth, young	8	1 year	7	2 years 5 months	2
offenders					
Sl.uv. 3 months 1		1 year 2 months	4	2 years 6 months	77
SI.uv. 5 months 7		1 year 3 months	4	2 years 8 months	17
Sl.uv. 6 months 2		1 year 4 months	11	2 years 9 months	10
Sl.uv. 7 months 1		1 Year 6 Months	20	2 years 10 months 5	
Sl.uv. 8 months 3		1 year 8 months	3	3 years	49
Sl.uv. 9 months 1		1 year 9 months	5	3 years 2 months	3

Penalties Aggravate	ed rape					
Rättsps.vård	1	Sl.uv. 1 year 4 months	1	3 years	2	5 years
youth	1	Sl.uv. 2 years	1	3 years 6 months	5	5 years 2 months
Youth, young offenders	5	2 months	1	3 Years 9 Months	1	5 years 3 months
Sl.uv. 6 months 1		3 months	1	4 years	14	5 years 6 months
Sl.uv. 8 months 3		1 year	1	4 years 2 months	1	6 years
Sl.uv. 9 months 1		1 Year 6 Months	2	4 years 3 months	2	6 years 6 months
Sl.uv. 1 year 1 month	1	2 years	3	4 years 6 months	7	8 years 6 months
Sl.uv. 1 year 2 months	1	2 years 5 months	1	4 years 8 months	1	9 years
Sl.uv. 1 year 3 months	4	2 years 6 months	6	4 years 9 months	1	10 years

Penalties of child rape

The tables show the number of penalties imposed by legal classification. In total there are 440 convictions for rape of a child and 75 for aggravated rape of a child. Minimum sentences for rape against children, as well as for the adult victims, two years in prison and it is also the single most common penalty of 16% of the penalties. Next comes three years imprisonment, imposed in 13% of penalty.

In three serious cases have gone right over the actual maximum and sentenced to twelve years in prison. All about vaginal rape of young girls for several years.


The most common penalty for gross rape of a child is 7 years in prison, which is imposed in 19% of cases, followed by six years in prison as convicted in 16% of cases.

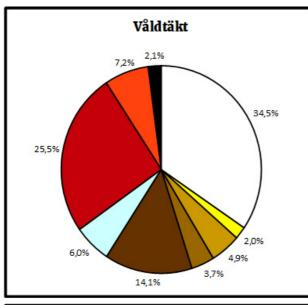
Penalties Rape	of a c	hild							
Conditional	1	Sl.uv. 6 months 4	Sl.uv. 6 months 4		1 year 4 months	7	Г	3 years	57
Conditional,	1	Sl.uv. 8 months 1			1 Year 6 Months	4	l	3 years 2 months	1
Daily rates									
Conditional, Community	5	Sl.uv. 1 year	1		1 year 8 months	2		3 years 3 months	1
Service									
Probation	23	2 months	2		1 year 9 months	1		3 years 6 months	26
Probation,	7	3 months	4		2 years	70		4 years	31
Community Service									
Rättsps.vård	12	6 months	1		2 years 1 month	1		4 years 6 months	10
youth	19	8 months	1		2 years 2 months	5		5 years	10
youth service	26	1 year	9		2 years 3 months	9	l	5 years 6 months	1
Youth, young	16	1 year 1 month	1		2 years 6 months	45		6 years	4
offenders									
Sl.uv. 4 months 2		1 year 2 months	3		2 years 8 months	5	l	7 years	2
Sl.uv. 5 months 3		1 year 3 months	2		2 years 9 months	3		9 years	1

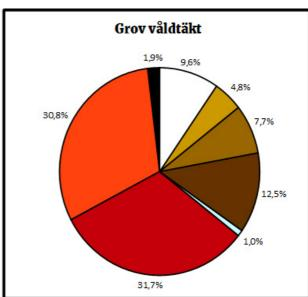
Penalties Aggravated rape against children									
Rättsps.vård	2	2 years 6 months	1	5 years 6 months	5	8 years	7		
Sl.uv. 6 months 1		3 years	1	6 years	12	8 years 6 months	2		
Sl.uv. 8 months 3		4 years	4	6 years 3 months	1	9 years	4		
Sl.uv. 9 months 1		4 years 3 months	1	6 years 6 months	5	12 years	3		
Sl.uv. 1 year	2	4 years 6 months	2	7 years	14		-		
2 years	2	5 years	1	7 years 6 months	1				

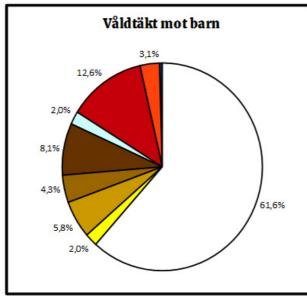
The residence status of offenders convicted of rape

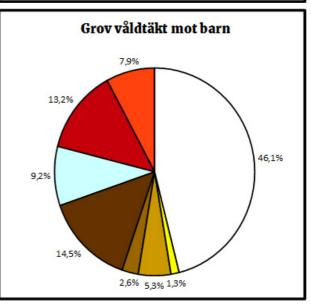
What stands out in the analysis of the perpetrators residence status of the most common sexual crimes is that two-thirds of gross rape (62.5%) committed by asylum constants or of men given a residence permit. Without the latter years of mass immigration had thus majority rough rape is not done - notwithstanding a continued massive overrepresentation of men with immigrant background.









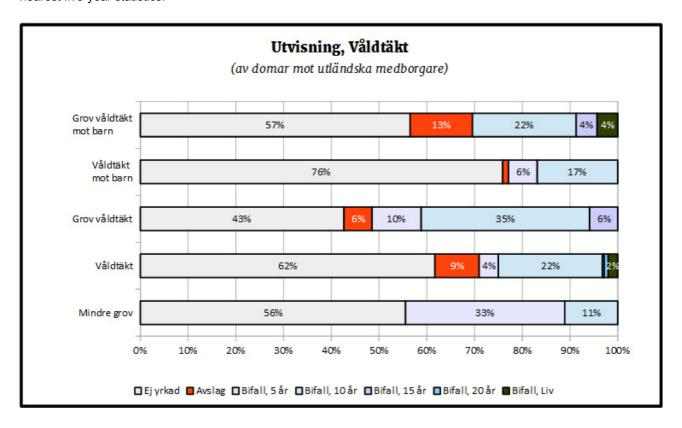


Expulsion as part of the sentence for rape

The prosecutor claims not even the expulsion of part of the judgment of the majority of rape convictions of foreign nationals. Only for a classification demanded the expulsion of more than half the cases. It may seem unfortunate, because the prosecutor seeks expulsion usually receive applause.

When the deportation claim is granted in rape convictions is the most common time period for samt-league rubriceringar 5 years. The time begins to run when the judgment becomes final, as an alien who is sentenced to two years in prison and five years of deportation can return three years after his release.

There is one case where a rapist sentenced to 20 years of expulsion, representing 0.4% of expulsions of rubric Rape and are thus less common than lifetime expulsion. There are no förbestämde thresholds for time penalty but it happens occasionally that a convicted expelled to three years or seven years; the cases have been rounded to the nearest five-year statistics.



Only 4% of foreigners convicted of gross rape of children expelled for life, and then it's still rubric that leads to the most permanent expulsion. At the same time the most rejected penalty claim for the same classification. Seven out of ten foreign nationals convicted of these most serious crimes against young children are allowed to stay in Sweden after serving his sentence.

Convicted who has Swedish citizenship, regardless of ancestry, not subject to deportation statistics. Swedish citizen who has dual citizenship in any other country not covered.

It is possible to speculate on the reasons why prosecutors seldom calls for the expulsion of foreign nationals convicted of rape or sexual crimes in general. You can not insist expulsion if the only penalty is a fine, which is probably good because it's not Norwegian speeders to primarily think should be expelled.

In addition, it does not specify the Aliens Act, the offenses that can lead to deportation, but prosecutors garmyndigheten shared clarification which I reproduce below.

"In investigations involving serious or repeated crime committed by a person who is not a Swedish citizen, the prosecutor always over- weigh and consider the issue of deportation. Will the prosecutor concluded that crime is such that expulsion may be eligible, the prosecutor usually make such a claim. the question whether there are obstacles to deportation because of the alien's ties to Sweden should in most cases not settled by the prosecutor. the proportionality and fairness that ultimately decides whether the accused on conviction be deported should, in all but the most obvious, is made by the court.

The basic condition for the prosecutor to make a claim for expulsion is that a non-Swedish citizens have committed a crime that is punishable by imprisonment and that he be sentenced to a more severe punishment than a fine. An earlier sentence of fines imposed, however, at a later prosecution, could influence the assessment of the risk of further crime. In the case where the question of expulsion arises also requires that it be assumed that the alien will commit further crime in this country or that the accused crime is so serious that he or she should not be allowed to remain in the country.

The possibility of expelling independent of relapse risk related to the seriousness of the crime. As a general guideline stated that the crime should normally have a penalty of one year in order to lead to deportation on that basis."

- National Prosecution Office, 18 September 2017 simplified can
Therefore we would say
that prosecutors will
substantiate penalty for
offenses carrying a
minimum of one year in
prison, and those who
do not simply make the
wrong assessment,
demand that any
expulsion decision
should be taken by the
court and not by the
prosecutor.

With a one-year
penalty as
Guideline covered all
våldtäktsrubriceringar,
including
less aggravated rape,
making it
very strange
that so many
prosecutors seem to
deviate from what

National Prosecution Office believes the practice.

It is natural to have different views on expulsions of sex offenders. Some seem like they stay in Sweden for some kind of racist concern for future foreign victims in their homeland, which they consciously or subconsciously value higher than the Swedish victims. One can, however, think it should be possible to agree to deportation issue always be decided by the court and that power will not continue to lie with the individual prosecutor.

Prosecutors tend to seek the expulsion as part of the punishment against rapists who lack Swedish citizenship differ depending on the court area. For rape convictions in Blekinge, Gotland, Kristianstad, Lund, Lycksele, Södertälje and Värmland prosecutors ALD rig called for the expulsion of foreign rapists. For Gavle, Hässleholm, Luleå and Skellefteå prosecutors contrary, never refused to demand the expulsion. In other words, the further down the table a court area, the more the prosecutor seeks expulsion.

No data are available for Haparanda and Norrtälje. Halmstad and Ystad have not ruled anyone without Swedish citizenship for rape. The table is specific to the rubric Rape.

Percentage of judg	gments against forei	ign nationals where expu	ulsion not claimed, F
Court	not its merit	Court	not its merit
1 Blekinge	100.0%	16 Nyköping	66.7%
2 Gotland	100.0%	17 Uddevalla	66.7%
3 Kristianstad	100.0%	18 Umeå	66.7%
4 Lund	100.0%	19 Stockholm	63.2%
5 Lycksele	100.0%	20 Södertörn	62.5%
6 Södertälje	100.0%	21 Malmö	60.0%
7 Varmland	100.0%	22 Sundsvall	60.0%
8 Nacka	83.3%	23 Göteborg	57.9%
9 Uppsala	83.3%	24 Attunda	55.6%
10 Jönköping	80.0%	25 Alingsas	50.0%
11 Falun	75.0%	26 Eksjö	50.0%
12 Västmanland 75	.0%	27 Eskilstuna	50.0%
13 Ostersund	75.0%	28 Gellivare	50.0%
14 Solna	73.3%	29 Helsingborg	50.0%
15 Boras	66.7%	30 Kalmar	50.0%

The risk of a penalty claim against a rapist without Swedish citizenship is rejected is highest in Eksjo, Helsingborg and Vanersborg, where as many as half of all claims rejected by the court.

Areas lacking, no rejection, which could mean acclaim but also to expel never was claimed. The table is specific to the rubric Rape.

Percentage of judgments against foreign nationals where deportation rejected, Rape, by area										
Court	Rejection	Court	Rejection							
1 Eksjö	50.0%	6 Mora	33.3%							
2 Helsingborg	50.0%	7 Angermanland 33.3	3%							
3 Vänersborg	50.0%	8 Örebro	28.6%							
4 Skaraborg	40.0%	9 Hudiksvall	25.0%							
5 Sundsvall	40.0%	10 Gothenburg	15.8%							

Proportion of Swedish and foreign rapists each court district

Gällivare and Mora stands out in the statistics as court areas where only foreign convicted rapists, followed by areas in Stockholm almost exclusively foreigners convicted. Umeå ranks but also high. Only on the island of Gotland in Swedish rapists over their share of the male population of 69.23%.

No data are available for Haparanda and Norrtälje. Tables totaling both coarse and normal rape is described.

Proportion of Swedish and foreign rapists each court area, rough and normal									
Court Lending	J. Eng.	Court	Lending.	Eng.	Court Lending	. Eng.			
1 Gellivare	100.0% 0.0% 17 Boras		71.4% 28	.6% 33 Alingsas	3	50.0% 50.0%			
2 Mora	100.0% 0.0% 18 Gothenbu	rg	71.2% 28	.8% 34 Blekinge	е	50.0% 50.0%			
3 Solna	94.9% 5.1% 19 Falur		70.4% 29.	.6% 35 Kristians	stad 50.0% 50.0%				
4 Umeå	90.9% 9.1% 20 Suncsvall		69.2% 30.	.8% 36 Lu ea		50.0% 50.0%			
5 Nacka	88.2% 11.8% 21 Hässlehol	m 66.7% 33.3%	6 37 Lund			50.0% 50.0%			
6 Södertälje	86.7% 13.3% 22 Västmanla	and 64.7% 35.3	3% 38 Ystad			50.0% 50.0%			
7 Eksjö	84.6% 15.4% 23 Ostersund	t	64.3% 35.	.7% 39 Ångerm	anl. 45.5% 54.5%				
8 Helsingborg 84.6%	15.4% 24 Skelleftea		63.6% 36.	4% 40 Kalmar		45.0% 55.0%			
9 Södertörn 84.6% 15	5.4% 25 Örebro		60.9% 39.	.1% 41 Varmlar	nd 42.9% 57.1%				
10 Eskilstuna 81.3%	18.8% 26 Gävle		60.0% 40.	.0% 42 Lycksele	е	40.0% 60.0%			
11 Uppsala	77.4% 22.6% 27 Skaraborg	3	60.0% 40.	.0% 43 Norrköp	ing 40.0% 60.0%				
12 Malmö	76.7% 23.3% 28 Varperg		58.3% 41.	.7% 44 Vänersb	oorg 40.0% 60.0%				
13 Attunda	75.0% 25.0% 29 Växjö		58.3% 41.	.7% 45 Halmsta	ad	33.3% 66.7%			
14 Nyköping	75.0% 25.0% 30 Udd evalla		57.1% 42.	.9% 46 Gotland		28.6% 71.4%			
15 Jönköping 72.7%	27.3% 31 Hudiksvall		55.6% 44.	.4%					
16 Stockholm 72.5%	27.5% 32 Linköping		53.3% 46.	.7%					

In northern areas as high on the list of sites with almost exclusively foreign rapists may be interesting to examine whether it is due to the Finns. Pimples are not particularly over-represented in the rape, however, live there for obvious reasons, many of Finnish origin in northern Sweden.

You can see a certain effect on the overall statistics, for example, is one of three foreign våldtäkts- men in Gavle Finns. Gavle will be first on the scene 26 - Finns have thus no or little

Court Pimples court			imples	
Gavle	20.0% 6.39	6 I	Eskilstuna	
Nykoping	12.5% Västmar	l. :	5.9% Umeå	
	9.1%		Attunda	5.0%
Södertörn	7.7%		Uppsala	3.2%
Linköping	Linköping 6.7%			2.0%
Skaraborg 6.7%				

impact on the areas with the most foreign rapists. For the top positions Gallivare, Mora and Solna, there is not a single Finn and although 91% of rapes in Umeå committed by foreigners is only a tenth of the rapists Finns. (In court areas lacking in the little table has no Finns surveyed convicted of rape or aggravated rape.)

Proportion of Swedish and foreign child rapists each court district

All of the men convicted of raping children in Singapore court area were foreigners. In addition to that mixed areas of the country in the list of areas with the highest proportion of foreigners convicted for these crimes.

Swedish men reach over its share of sentenced in proportion to the share of the population over a third of areas, one in four - Blekinge, Gotland, Kristianstad and Ystad - the only Swedish men sentenced. Overall, however, Swedish men in their share, as shown in the previous section *country groups share*.

No data are available for Haparanda and Norrtälje. Gällivare has no convictions for rape of a child during the period examined. The tables totaling both rough and normal classification of child rape.

Proportion of Sw	vedish and foreign ch	ild rapists each co	urt area, rough	and no	ormal			
Court Lending	g. Eng.	Court Lending.	Eng.		Court Lending.	Eng.		
1 Lycksele	100.0% 0.0% 16 Attunda	4	2.1% 57.9% 31 Ur	neå	28	.6% 71.4%		
2 Malmo	73.3% 26.7% 17 Boras	4	0.0% 60.0% 32 Lu	nd	27	.3% 72.7%		
3 Växjö	69.2% 30.8% 18 Linköpir	ng 39.1% 60.9% 33 Alir	ngsas		25	.0% 75.0%		
4 Hässleholm 66.7% 33.3% 19 Gothenburg 37.5% 62.5% 34 Hudiksvall 25.0% 75.0%								
5 Södertörn 65.2% 3	34.8% 20 Lulea	3	7.5% 62.5% 35 Na	ıcka	25	.0% 75.0%		
6 Helsingborg 60.0%	% 40.0% 21 Varmland 3 7.5	% 62.5% 36 Nyköping			23.1% 76.9%			
7 Ostersund 57.1%	42.9% 22 Kalmar	3	5.7% 64.3% 37 Fa	lun	21	.4% 78.6%		
8 Gävle	55.6% 44.4% 23 Halinsta	ad 3	3.3% 66.7% 38 No	rrköping	g 21.4% 78.6%			
9 Västmanl.	52.9% 47.1% 24 Mora	3	3.3% 66.7% 39 St	ockholm	20.0% 80.0%			
10 Jönköping 50.0%	50.0% 25 Skelleftea	3	3.3% 66.7% 40 Ek	sj o	16	.7% 83.3%		
11 Solna	50.0% 50.0% 26 Varberg	3	3.3% 66.7% 41 Sk	araborg	16.7% 83.3%			
12 Södertälje	50.0% 50.0% 27 Vänerst	oorg 33.3% 66.7% 42 B	lekinge		0.0	0% 100.0%		
Uddevalla 13 50.0%	50.0% 28 Örebro	3	3.3% 66.7% 43 Go	otland	0.0	0% 100.0%		
14 Ångermanl. 50.0°	% 50.0% 29 Sundsvall	3	0.8% 69.2% 44 Kr	istansta	d 0.0% 100.0%			
15 Uppsala	47.1% 52.9% 30 Esk lstu	na 28.6% 71.4% 45 Ys	tad		0.0	0% 100.0%		

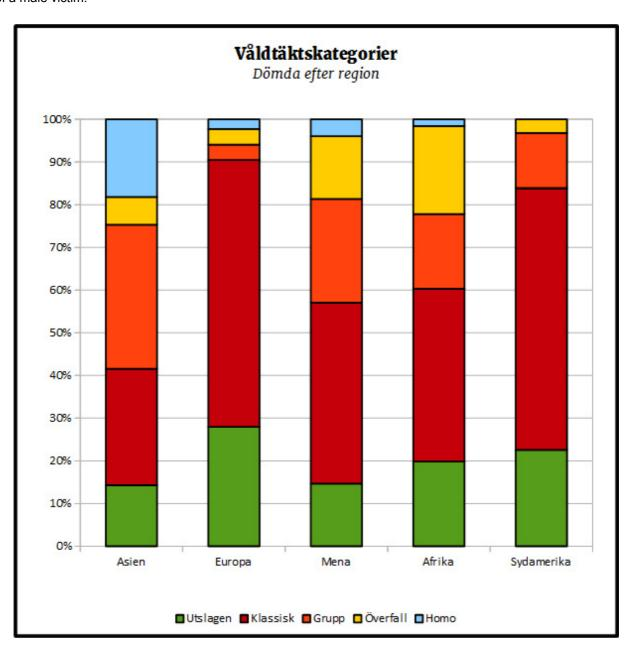
Categories of rape

Proportion of rape by category					
Classic	51.6%				
Eliminated	22.2%				
Group	16.0%				
Assault	9.9%				
Homo, Single	2.5%				
Gay, Group	1.9%				

More than half of all rape convictions is the classic paradigm of rape - the enforcement of sex by force, restraint or intimidation. Just over one in five occur while the victim is knocked out of sleep or other causes while one in ten are assault rape. Every six convicted rapist has acted in the group, while homosexual rape is a small fraction of the total judges of rape. Regional chart shows the major differences.

The figure is interpreted as: Of all offenders with origins in Asia convicted of rape, 40%

participated in the gang rape, but convicted rapists with origins in South America has not been convicted of rape of a male victim.



The table below is a more detailed version of the bar graph showing the proportional distribution of rape categories per group of countries, including the country groups of 4 or more rape convictions. Rape of both normal level and the rough is included.

Country groups' share of rape categories 2012-2017 Country							
	Quantity sentenced	d rash Class		Group Hom œ ļividual			
Sweden	212	31.1%	61.8%	3.3%	1.4%		2.4%
Iraq	56	21.4%	41.1%	28.6%	8.9%		
Afghanistan 46		6.5%	26.1%	56.5%	6.5%	23.9% 6.5%	
somalia	33	12.1%	24.2%	30.3%	30.3%		6.1%
eritrea	28	14.3%	46.4%	25.0%	21.4%		
Turkey	20	20.0%	60.0%	15.0%	5.0%		5.0%
Yugoslavia 19		5.3%	84.2%		5.3%		5.3%
Iran	19	15.8%	47.4%	36.8%		10.5%	
Finland	15	13.3%	66.7%	6.7%	13.3%		
Syria	13	7.7%	61.5%	7.7%	30.8%		
Tunisia	11	9.1%	27.3%	36.4%	18.2%		9.1%
Chile	11	27.3%	72.7%				
gambia	9	44.4%	11.1%		44.4%		
Poland	9	44.4%	44.4%	11.1%			
Romania 9		11.1%	33.3%	22.2%	33.3%		
Morocco	9	11.1%	33.3%	33.3%	33.3%		11.1%
Palestine	9		44.4%	11.1%	33.3%		11.1%
Algeria	8		25.0%	50.0%	62.5%		
Ethiopia	7		85.7%	14.3%			
Nigeria	7	42.9%	57.1%				
Germany	7	57.1%	42.9%				
Lebanon	7	14.3%	57.1%	14.3%	14.3%		
Jordan	6	16.7%	50.0%	16.7%	16.7%		
Colombia	6	33.3%	33.3%	33.3%			
thailand	5	80.0%	20.0%				
USA	5	40.0%	60.0%				
Pakistan	4	25.0%	50.0%		25.0%		
Ghana	4	25.0%	25.0%	25.0%	25.0%		
Kenya	4	25.0%	25.0%		50.0%		
tanzania	4	50.0%	50.0%				
Bulgaria	4		75.0%		25.0%		

Categories of child rape

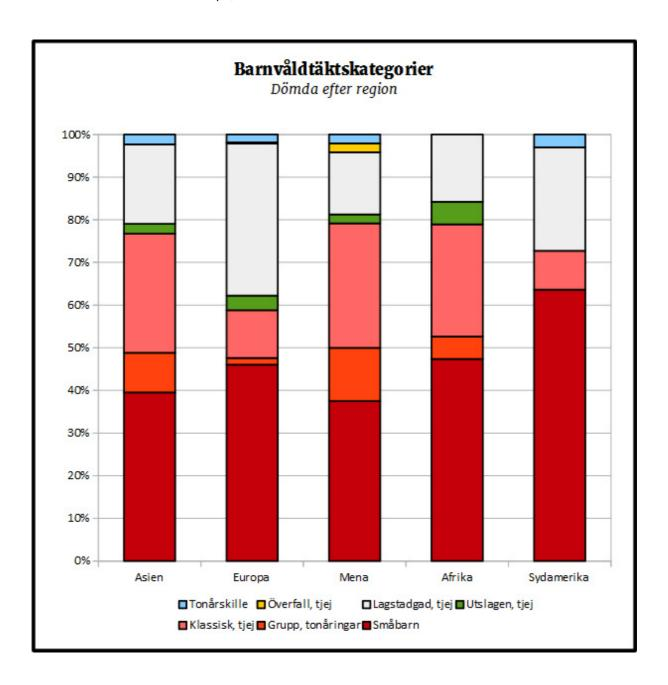
Percentage of child rape by					
category					
Small children	45.59%				
Statutory, girl	30.84%				
Group, teens 3.45%	rash, girl				
	3.07%				
Classic, girl	14.75%				
teenage Boy	1.92%				
Panic, girl	0.38%				

Child rape, two additional categories, *statutory* where the documents have been voluntary, but the victim 13-14 years *children* where the victim was 12 years old. One exception is if the victim has been exactly 12 years, the documents volunteers and the guy was 15-16 years; then it has been included in the category legal. Usually counted six Mellen youth sexual exploitation of children in the age difference is slight.

In weighing all judgments, almost half,

45.6%, directed toward young children of both sexes, while the remainder

generating directed towards young people in their early teens. Nearly a third, 30.8%, have been consensual sexual acts between young teenage girls and adult men. Divided by regional origin becomes the proportional distribution of each group according to the chart below. The figure is interpreted as: The men of Hispanic descent who have been convicted of child rape, 64% abused children.



The table below shows the proportional allocation of categories by country group and is a more detailed version of the bar chart. Like the chart table is interpreted as: Of the Afghans convicted of child rape has 14.8% participated in the gang rape the girl in her early teens. This statistic says nothing then the ratio between groups of countries - the statistics earlier in the chapter - but what kind of abuse perpetrators from different groups of countries guilty.

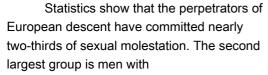
The table lists the categories of space only country groups of 4 or more convicted offenders. A complete list of country groups share earlier in the chapter.

The figures reflect a combination of classification are child rape and gross rape of a child. The category Teenage Boy in the table counting all types of rape against guys who are 13-14 years old.

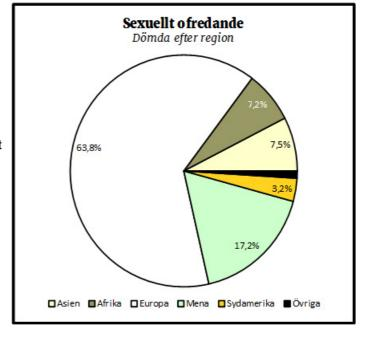
Country groups' share of child rape categories 2012-2017								
Country	Quantity sentence	d Toddlers Grod	penagers Cla	азвіс,	The rash, girl	Statutory, girl	Panic, girl	teenage boy
Sweden	310	44.5% 1.9%		11.3% 3.6%	36.1%		0.3% 2.3%	
Afghanistan 27		25.9% 14.8%		33.3%		22.2%		3.7%
Iraq	20	35.0% 20.0%		25.0%		20.0%		
Finland	14	35.7%		14.3% 7.1%	42.9%			
Denmark	10	80.0%				20.0%		
somalia	9	55.6% 11.1%		22.2% 11.19	%			
thailand	9	66.7%		22.2% 11.19	%			
Yugoslavia 8		25.0%		37.5%		37.5%		
Peru	7	42.9%		28.6%		28.6%		
Iran	6	50.0%			16.7% 16.7%	6	16.7%	
Norway	6	66.7%				33.3%		
Chile	5	100.0%						
Lebanon	5	80.0%						20.0%
Poland	5	40.0%				60.0%		
Syria	5	2	20.0%	60.0%		20.0%		
Germany	5	40.0%			20.0% 40.0%	6		
Bolivia	4	75.0%				25.0%		
Colombia	4	25.0%				75.0%		

sexual molestation

Sexual assault is a broad category of offense that involves a variety of works devoted to violate the integrity of victims. It stretches all the way from men like The transmitter der penis picture to his former wife to pedophiles in the bathhouse paws little girls on sex- et, from men who shout sex words against a female colleague of badgers' rush toward teenage girls at summer festivals. In short it is a classification covering all acts judiciary judges are mild in comparison to other sex crimes but still serious enough to be illegal.



descent from the Middle East, who commit a little more than six crimes in this category.



Country groups' share of sexual molestation

Besides Swedes are the groups that committed the most sexual molestation of Iraqis and Afghans. The complete distribution shown in the table below.

Country groups' share of Sentenced for Sexual molestation 2012-2017							
Sweden	49.5% 3.1%	Finland Lebanon	1.2% 0.8% E thi	opia Tunisia		0.6%	
Iraq	Somalia 5.2	2% 2.7% 1.1% Romania	Morocco 0.8%		Bulgaria 0.6%		
Afghanistan 5.2	2% Eritrea, 2.	.2% in Poland	1.0% Chile	0.7%	Lithuania	0.6%	
Yugoslavia 3.6	%	Iran Colombia	2.0% 0.9% 0.6% Denmark Algeri	а		0.5%	
Syria	3.3% 1.8%	Furkey Palestine	0.8% Norway	0.6% Egypt		0.4%	

The victim of sexual assault

Unlike many other sexual crimes covered not usually victims of sexual molestation of privacy. This makes it possible to study the victims of this crime. I have for privacy reasons not made any deeper research, but I have noted the victims' names and divided them into two broad groups of Swedes and foreigners.

It is in this context egalt which foreign country the victim comes from, for example, both Norwegian and Iraqi women are counted as foreign, because the deeper research in off- clean not been made, but based on how their name sounds. It is probably obvious why a narrower categorization of victims of descent is not made.

Plaintiff's general descent, all judgments 2012-2017							
Swedish victin	Swedish victims Foreign victims Both unclear Secrecy						
51.61% 9.84%		3.66% 3.4	11%	28.08%			

Count confidential victim away is 75.32% of Swedes and foreigners 14.36%. When there is more than one victim is determined category of the plaintiff group is in the majority.

The table below shows the distribution of the injured party for land groups with the most convicted individuals. Almost all groups abuses in the majority of cases, the Swedes also without smoothing the distribution of cases in which the victim is protected by confidentiality. Eritreans stands out as the group primarily choose Swedish victims.

Plaintiff's genes all origins in the judgments, the largest country groups							
	Swedish	foreign	Both	unclear	Secrecy		
Sweden	53.44%	6.51%	2.68%	2.68%	31.76%		
Iraq	44.58%	10.84%	9.64%	6.02%	28.92%		
Afghanistan	48.78%	18.29%	0.00%	2.44%	29.27%		
Yugoslavia	61.40%	8.77%	1.75%	3.51%	22.81%		
Syria	54.72%	15.09%	1.89%	3.77%	24.53%		
Finland	44.90%	14.29%	4.08%	6.12%	24.49%		
somalia	57.14%	9.52%	7.14%	2.38%	23.81%		
eritrea	68.57%	14.29%	8.57%	0.00%	5.71%		
Iran	51.61%	6.45%	0.00%	9.68%	32.26%		
Turkey	42.86%	17.86%	7.14%	10.71%	21.43%		

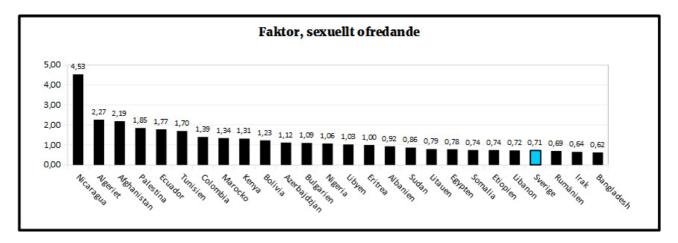
Region table shows the distribution of the injured party for offenders from all groups of countries, in which groups of countries organized by region. There are distinguished Africans as the group most often choose to abuse the Swedes, however, the Europeans themselves are not far behind.

Plaintiff's general descent, condemned by Region						
	Swedish	foreign	Both	unclear	Secrecy	
Asia	47.06%	16.81%	0.84%	4.20%	28.57%	
Europe	54.10%	7.22%	3.07%	2.87%	29.57%	
Mean	47.99%	12.82%	6.23%	5.86%	26.74%	
Africa	57.02%	17.54%	7.02%	1.75%	15.79%	
South America	36.54%	13.46%	1.92%	3.85%	40.38%	
unclear	0.00%	6.25%	0.00%	0.00%	0.00%	

Country groups factor for sexual assault

Factor list of sexual molestation topped by Nicaraguans, though three of 1585 convicted offenders is so few individuals that they do not even come to the table of country groups share. With a factor of 4.53, it is apparently a huge over-representation compared to other groups.

It is perhaps not surprising that North Africans and Afghans also ranks high on the list, but probably more surprising that Nicaraguans are joined by other sydameri- Church of the groups in the higher layer of the element of the offense.



Emma came to clean the Somali Sakariya, given location on a supported living in Östhammar.

After a while, pushed down Somali Emma in bed and held her down while he extorted kisses. She screamed, struggled and managed to free itself.

Sakariya convicted of sexual ofre- border to psychiatric care - and deportation. The verdict is one of the few examples that it is possible to deport foreigners who commit this crime. *Uppsala TR B* 1941-14,


2014-05-19

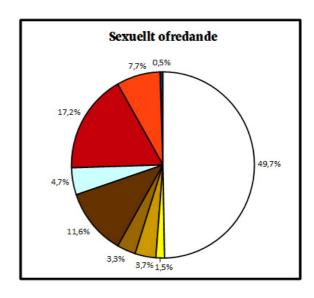
Full list of country groups factor for sexual assault

Country groups factor of Sentenced for Sexual molestation 2012-2017									
Nicaragua	4.53	Azerbaijan 1.	12	Ethiopia	0.74	Iran	0.47		
Algeria	2.27	Bulgaria	1.09	Lebanon	0.72	Finland	0.45		
Afghanistan 2	2.19	Nigeria	1.06	Sweden	0.71	Chile	0.44		
Palestine	1.85	Libya	1.03	Romania	0.69	thailand	0.39		
Ecuador	1.77	eritrea	1.00	Iraq	0.64	Yugoslavia	0.38		
Tunisia	1.70	Albania	0.92	banglades	h 0.62	Pakistan	0.37		
Colombia	1.39	sudan	0.86	Turkey	0.61	Greece	0.34		
Morocco	1.34	Lithuania	0.79	Philippine	es 0.58	Syria	0.33		
Kenya	1.31	Egypt	0.78	Sri Lanka	0.54				
Bolivia	1.23	somalia	0.74	Peru	0.48				

The residence status of offenders convicted of sexual assault

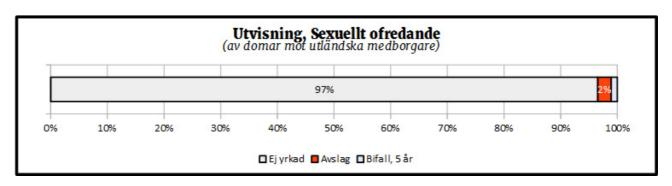
Compared to the residence status of rapists committed a uniform percentage crimes in this category of men with an immigrant background and men who have sought asylum or been given a residence permit. It can be seen as an indication that the behavior is not affected by any integration measures, even if a relatively low proportion perpetrated by second generation immigrants, compared with rape crimes.





Expulsion as part of the sentence for sexual assault

Of convictions for sexual assault against foreign citizens demanded the expulsion of only 3.43% of cases. Two thirds of the requests are rejected. In total, only 1.07% of foreigners convicted of the crime of deportation. Statistics show that although the penalties for sexual harassment is very rare, it is for prosecutors to current rules both strength and acclaim.



Nigerian Babajide was convicted in 2013 of having groped and harassed 16 women. The sentence was probation + community service. He was sentenced again the following year when he juckat against two other women. The punishment became more probation + community.

The costs to society only to legal counsel and the cases were 192 616 SEK. Although the man factual when Swedish citizenship and Nigeria is a democratic, non-belligerent country was claimed never expulsion.

Blekinge TR B 2868-12, 2013-03-22 and B 583-14, 2014-09-18

Penalties for sexual assault

Half of penalties imposed sexual assault, 49%, results in only a fine. 91.27% of these sex offenders shall not be sentenced to one day in jail.

The three hardest punishments typically due to the serious bibrott drawn up penalty value. The punishment of 2 years 3 months included, among others attempted aggravated assault, the 1 year 6 months rebuilding also included Coarse a woman, while the punishment of 1 year 3 months probably consisted mainly of Preparation of devastation endangering the public.

The harshest punishment where sexual harassment was single rubric is one year in prison. Sexual assault can be said to often be at the bottom of a chain rubriceringar sought by prosecutors. The higher the penalty touches the second rubriceringar as sexual assault and attempted rape but does not reach the classification are in a legal sense, according to the Court's assessment.

Not counting the three judgments which bibrotten pulled penalty the value of the maximum, these over fifteen hundred convictions resulted in a total prison time of 34 years 9 months. It gives a rough prison time of 8 days for each judgment in case of sexual assault.

Sanctions, Sexual molestation									
Daily rates	770	Probation, Community Service	24		1 month	36		8 months	4
Conditional	37	Rättsps.vård	20		2 months	34		9 months	1
Conditional, Daily rates	197	youth	44		3 months	18		1 year	2
Conditional, Community Service	81	youth service	85		4 months	14		1 year 3 months 1	
Probation	165	Youth, young offenders	3		5 months	1		1 year 6 months 1	
Probation, Daily rates	6	14 days	2		6 months	22		2 years 3 months 1	

Categories of sexual molestation

Most judgments where sexual assault is the main offense has been examined and categorized by the type of offense committed. It had gone to sort by even more categories, but the main purpose was to sort tafsningar in a separate category from other molestation.

The crime covers many types of documents, sometimes a combination of the same judgment. Therefore, the categories are ranked on a scale where the most serious offense determines the category.

Tippet is most serious because it directly violates a victim physical integrity. It has four categories:

Tippet against sexual parts - When an offender groped someone's breasts, buttocks or sex (be it with the hands, wrote or objects), or when a perpetrator forced the victim to vidöra his sexual parts.

Småtafs - When a perpetrator touched the victim's body other than the sexual parts, or forced the victim to touch his body. Case in point is to rub someone's thighs or kiss them against their will.

Homo - All streamer with a gay character to the victims from their teens and up.

Children - All streamer against victims aged 12 years or younger, regardless of gender.

Flashing is deliberately exposing genitals, graded severe if the perpetrator also masturbated for the victims.

Flukt is when the perpetrator previews, or surreptitiously filming, someone who is naked. Also includes acts done by force, for example, that someone pulled down a woman's bra to see her breasts. Since 2013 classified secret filming for his own crime Offensive shooting, which also includes a few other situations of secretly filming.

Speech are forms of harassment that occurred through comments and obscene gestures in the physical presence of abusive sexual words of incitement to sexual acts.

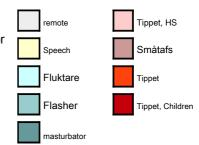
remote is the category that are at least serious and includes all acts done remotely. Most of these crimes are sending sexual text messages, penis pictures, and the like but can also mean sexchattande with underage victims.

General distribution of the categories, all judgments, 2012-2017								
Tippet	38.23%		Flasher	8.14%		remote	16.59%	
Småtafs	6.50%		masturbator	10.09% <i>Othe</i>	-		0.69%	
Tippet, HS	1.20%		Speech	4.04%				
Tippet, Child	6.50%		Fluktare	1.01%				

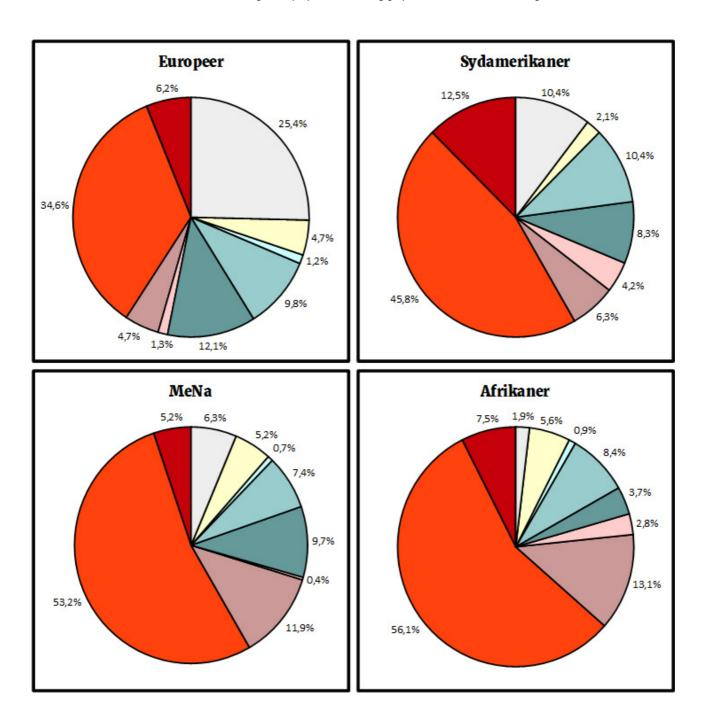
Categories of sexual molestation by Region

The graphs show the proportional distribution of the categories of sexual molestation of perpetrators of descent from the olives ka regions, except for Asia, since 68.9% of Asians convicted of sexual molestation from Afghanistan.

European men have about a quarter offenders at a distance, a quarter is flasher, while half have groped. Men from other regions have increasingly groped - for Africans more than three quarters.



South Americans and men from the Middle East condemned for roughly the same proportion of the streamer, around two-thirds. However, condemned the South Americans to a greater proportion of having groped children than all other regions.



Country Groups split on the type of molestation category

The table shows the proportional distribution of the type of sexual molestation sentenced for each country group of countries with 5 or more convicted offenders. The list is sorted by how many individuals convicted.

Country	Tippet Sm	åtafs Tippet, HS Tippet,	Children Flashe	er masturbator Speec	h	Fluktare Remo	te Other
Sweden	29.7% 3.8% 1	4% 5.0%		8.4% 9.8% 4	.7% 1.3% 25.6%	0.6%	
Iraq	61.5% 6.0% 1	.2% 7.2%		3.6% 8.4% 4	.8%		7.2%
Afghanistan	54.9% 8.5%		13.4% 3.7%	% 13.4%			3.7%
Yugoslavia 3	31.6% 8.8% 1.8%	3.5%		7.0% 15.8%		1.8% 14.0%	1.8%
Syria	50.9% 26.4%		1.9%	3.8% 7.6%		1.9% 5.7%	
Finland	32.7% 4.1%		10.2% 14.3	3% 12.2% 4.1%			18.4%
somalia	42.9% 11.9%	7.1% 4.8%		14.3% 4.8%	4.8% 2.4% 2.4%	2.4%	
eritrea	54.3% 17.1%		11.4% 2.9%	%	2.9%		2.9%
Iran	58.1% 16.1%		3.2%	6.5% 3.2% 3	3.2%		6.5%
Turkey	35.7% 7.1%			21.4% 14.3%	6 10.7%		10.7%
Lebanon	42.1% 5.3%		5.3%	15.8% 10.5%	6 10.5%		5.3%
Romania 41.	2%		5.9%	3	5.3%		5.9% 5.9%
Poland	37.5% 6.3%		18.8% 6.3%	% 12.5% 6.3%			6.3%
Colombia 40	.0% 13.3%		13.3% 26.7	7%			6.7%
Palestine	46.2% 7.7%		15.4%	1	5.4% 15.4%		
Ethiopia	41.7% 16.7%		8.3%	16.7% 8.3%	8.3%		
Morocco	58.3%		8.3%	8.3% 8.3%			8.3%
Chile	45.5%		18.2%	2	7.3%		
Denmark	30.0%		10.0% 10.0	0% 10.0%			30.0%
Norway	20.0%		10.0%	4	0.0% 10.0%		10.0%
Tunisia	30.0% 20.0%			10.0% 30.0%	% 10.0%		
Bulgaria	22.2%		11.1% 44.4	1% 11.1%			
Lithuania	88.9%				11.1%		
Algeria	25.0% 12.5%		12.5% 12.5	5% 25.0%		12.5%	
Egypt	66.7% 16.7%		16.7%				
Greece	50.0% 16.7%						16.7%
India	16.7% 33.3%			3	3.3%		16.7%
Nigeria	100.0%						
thailand	33.3%	16.7% 33.	3%				
Germany	50.0%		16.7%				33.3%
Bangladesh	60.0%			4	0.0%		
Bolivia	40.0%		20.0% 20.0	0%			20.0%
Ecuador	20.0%	40.0%		2	0.0%		20.0%
Pakistan	80.0%			20.0%			

rapes

It is difficult to rate the levels of hell for rape victims, but this type is close to the deep bottom. They are often characterized by violent force before the rape even begin, expressions of hatred against a wild stranger that is difficult to understand. Sexual satisfaction seems often come second, instead, they are driven by a morbid desire to destroy another person's life.

This sexual terrorism, which disseminates insecurity and restricts the freedom of far more than the victim herself, gets another frightening dimension, it is difficult to protect themselves against them. Few women expect the doorbell can plinga one evening and the outside is a completely unknown man, prepared to brutally rape them.

I have used a narrow definition of rape attacks. Firstly must perpetrators and victims be completely unfamiliar to each other

Anna gick home alone through Söderhamn one night after she stopped working. The Syrians came up behind her and followed her for a while.

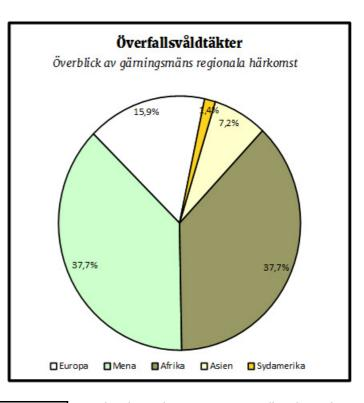
She changed the way but the man continued to follow and gave her then two punched in the face. She fell down, then he kicked her hard in the head several times.

The man released her and said in the electricity supply Swedish, "fuck". He then pulled out the woman in a forest, tore off her clothes and raped her vaginally.

After the incident, she had a lot of pain in the face and could not see himself in the mirror for weeks.

The prosecution had not called for the expulsion. The Court of Appeal reduced the sentence of $3\frac{1}{2}$ years to 3 years.

Hudiksvalls TR B 1796-16, 2016-11-09

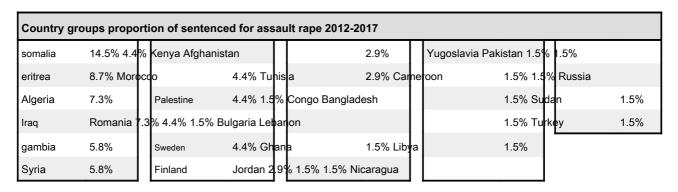


previously, and must rape occur directly or close to the time after the meeting, and both have the rape having occurred through restraint, threats or violence. A take-xichaufför running unfamiliar customers to remotely place and rapes her is counted not as assault under the criterion nor a stranger fingering sleeping woman during the train ride.

A regional overview of all rapes shows that three quarters are committed by men from the Middle East and Africa, while the perpetrators of descent from the rest of the world share the remaining 24.6%. Overview weighs however together both regions and types of assault rape. The deeper the statistics further on this type of rape reveals interesting differences between the groups.

Country groups' share of rapes

Somalis are the largest country group convicted of assault rape, followed by Eritreans and Algerians. The table takes all rapes titled as the normal rate and gross.



One early evening in August 2015 was a woman on romantic outing by the sea with a male friend when she was going to go and buy some food and drink.

On the way back, she passed a soma- lier, who looked to tie their shoes. Shortly thereafter, he came up behind her. He held injuries since the woman while he took a hood over her head.

Somali pressed a knife against the woman's neck and forced her to crawl into the reeds. He had threatened to kill her many times, so she thought he would drown her.

Somali pulled down the woman's panties and raped her first vaginally, then anally.

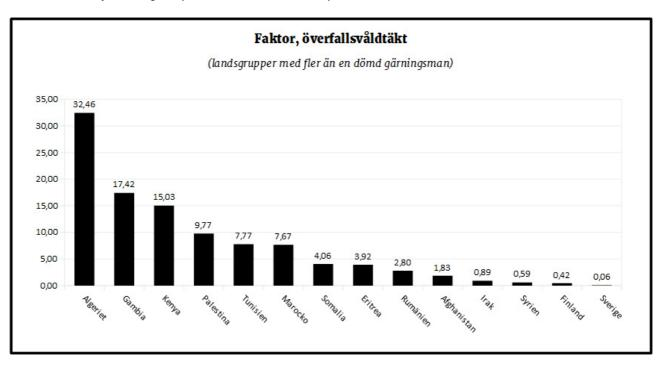
Despite the fact that the offender had no Swedish citizenship urged the prosecutor not to expulsion.

Gothenburg TR B 11224-15, 2016-04-27

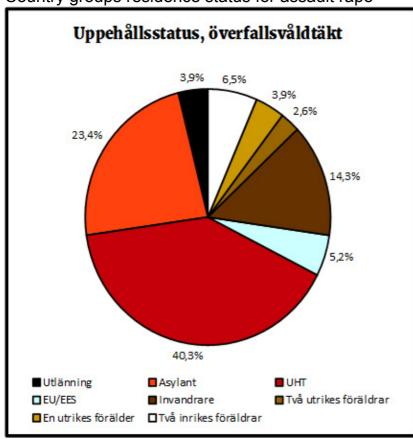
Country groups factor for rapes

It is unimaginable 541 times more likely that an Algerian man commits assault rape than a Swedish one. At the same time, it is clear based on the factor that this is the most unusual type of rape Swedish men convicted of.

All country teams got a place in the chart, so a separate table was not needed.



Country groups residence status for assault rape



Nearly two-thirds of deeds istrator convicted of assault rape, 63.7%, is seeking asylum or have a residence permit. Just over one in four,

27.3% are Swedish citizens most of whom either have immigrated themselves or have one or two parents who made it. Detailed figures can be seen in the chart to the left.

Court Areas with the highest number of rapes

Metropolitan areas dominate the list of courts sentenced highest number of rapes. An interesting exception is Falun (Dalarna) coming in third. It is possible to interpret Lis tan as a ranking of the areas in Sweden, the risk is highest of assault rape.

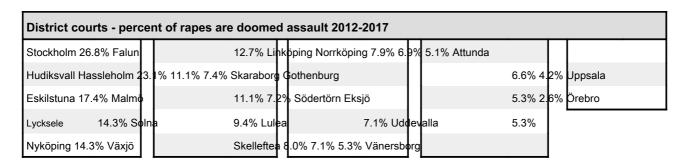
District courts - number of convicted rapes 2012-2017												
Stockholm 23			Solna	5		Attunda	2		Eksjö	1	Uddevalla	1
Södertörn 8			Eskilstuna 4			Norrköping 2			Hässleholm 1		Vänersborg 1	
Falu	7		Hudiksvall 3			Skaraborg	2		Lulea	1	Orebro	1
Gothenburg	6		Linköping 3			Uppsala	2		Lycksele	1		
Malmo	5		Nyköping 3			Vaxjo	2		Skelleftea	1		

The table below shows the proportion of the assault to the total number of rape convictions for each court areas. More than one in four rapist sentenced by the Stockholm District Court has thus assaulting a foreign victim. Hudiksvall (Gävleborgs) ends up not long afterwards, then follow Eskilstuna (Södermanland) in third place.

So it is possible to observe that living outside metropolitan areas are not a guarantee to prevent rapes, but judging by the statistics are some areas safer than others from that particular regard.

Alphabetical list of district courts are not condemned any assault rape:

Alingsås, Blekinge, Boras, Gotland, Gällivare, Gävle, Halmstad, Helsingborg, Jönköping, Kalmar, Kristianstad, Lund, Mora, Nacka, Sundsvall Sodertalje, Umeå, Varberg, Värmland, Västmanland, Ystad, Ångermanland, Ostersund.

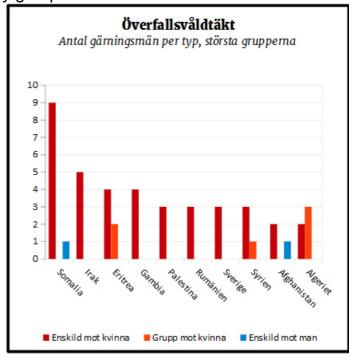


Type of assault rape divided the country group

Somalis are the group convicted of by far the most rapes - almost as many as the next two groups together.

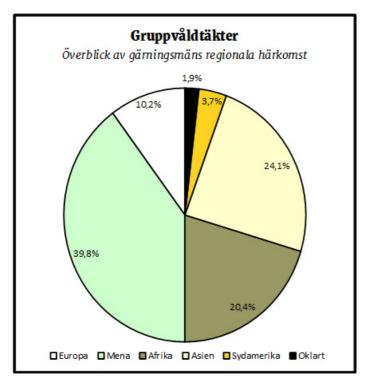
Gang rape against completely unknown women committed by Algerian, Moroccan Aner and Eritreans. While individual offenders from Turkey, Syria and Sudan have participated in this type of gang rape. It is in this context remarkable that no Somalis convicted of assault group, despite its huge överrep- resentation in the works performed by individual offenders.

The chart visualizes the ten largest groups, while detailed information for countries and types in the table.



	Individual,	Individual,	Comoveto	Girogle , pul	Lun	Gay,
			Separate,	Singsp, pur		
	vaginal	anal	oral	·	vaginal Grown	anal
Afghanistan	2					1
Algeria	2				3	
bangladesh				1		
Bulgaria				1		
eritrea	3			1	2	
Finland	2					
gambia	3	1				
Ghana				1		
Iraq	1		2	2		
Jordan				1		
Yugoslavia	1					
Cameroon				1		
Kenya	2					
Congo			1			
Lebanon	1					
Libya	1					
Morocco	1				2	
Nicaragua	1					
Pakistan	1					
Palestine	2		1			
Romania	3					
Russia			1			
somalia	6			3		1
sudan					1	
Sweden	1		1	1		
Syria	3				1	
Tunisia				2		
Turkey					1	

group Rape



The diagram to the left gives a regional overview of rapists convicted of raping in groups. It shows that 40% committed by men with origins in the Middle East, one-fifth of African men and a quarter of men with origins in Asia. Asians in this case is synonymous with Afghans. Some perpetrators are men Bolivian and Colombian descent, while some additional com- more from the unknown land.

In three further cases could not country group states but rather regional origin. These are included in the re- giondiagrammet but not in the table or calculate factor. Such cases are usually due to the offender's parents were born in different countries on the same continent.

Country groups' share of gang rape

Afghans are the largest single group of countries that have committed gang rape, followed by Iraqis and Somalis. The table weighs up gruppåldtäkter titled as the normal rate and gross.

Country groups' share of convicted gang 2012-2017								
Afghanistan 2	4.8% Sweden	6.7% 1.9% Colom	bia Finland	1.0% Poland		1.0%		
Iraq	15.2% Alger	a 3.8% Kuwait	1.9% Ghana	1.0% Sudan		1.0%		
somalia	Tunisia 9.5%	3.8% 1.9% Romania	Jordan ²	1.0%	Syria	1.0%		
eritrea	6.7% 2.9% N	lorocco Bolivia	1.0% Lebanon	1.0% unclear		1.9%		
Iran	6.7% Turkey	Ethiopia 2.9% 1.09	% 1.0% Palestine	-				

BRÅ 2000 gave the report Statistics about the gang rape where the last decade analyzed.

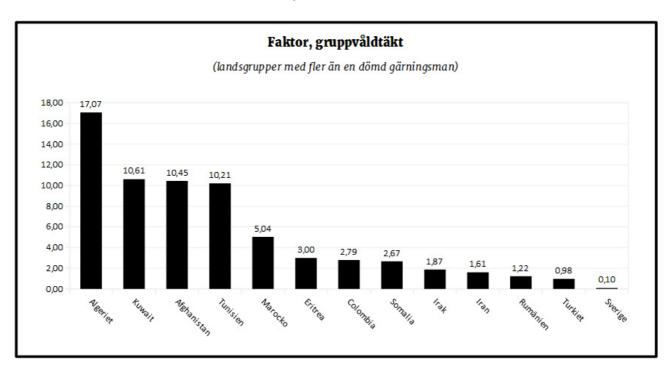
"Of the people who were suspected of gang rapes during the 1990s, 58 percent of Swedes, 32 percent of immigrants (born abroad and registered in Sweden) and 10 percent of people who were not registered in Sweden. The Swedish people na had a quarter of immigrant background (at least parent born abroad). "

BRÅ report focuses on crimes reported, not convictions in this investigation. According to the survey's definition of Swedish men as those born in Sweden with two native-born parents were committed in 43.5% of gruppvåldtäker 90s of Swedish men against 6.7% during 2012-2017.

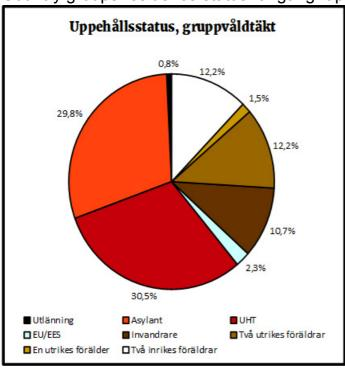
Country groups factor for gang rape

Like the previous chapter also topped the list of highest factor of Algerians. It is 60% higher risk of Algerian group rapes over the next three groups. The difference between swedes and algerier is astronomical 16,970%. It almost gives the impression that the Afghans have a modest factor of more than ten thousand percent better than Swedish men.

Many Arabs both born and lives in Kuwait as guest workers. It is unknown how many convicted belong to the indigenous population in the oil-rich gulfstaten, antagningsvis relatively few when compared to other Muslim in the countries whose citizens do not have occurred at all in the survey.



Country groups residence status for gang rape



Over 60% of offenders convicted of gang rape are seeking asylum or have a residence permit. One third are Swedish citizens; Out of them, two-thirds are either themselves immigrants or have parents who made it. Detailed's figures shown in the pajdiagrammet.

There is a marked difference compared with the corresponding figures for the rapes. For one thing, the all-Swedish group twice as big, and performed many gang rapes of Swedish citizens compared to the previous type. It suggests that the gang rape of minor förekomm- spirit level is a nyimporterat problem but is deeply rooted in certain groups.

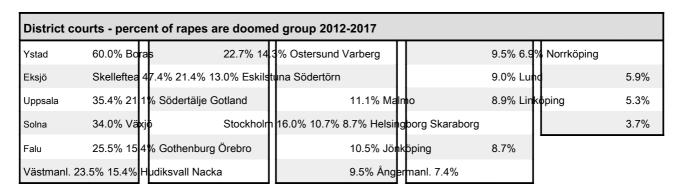
Court Areas with the highest number of gang rapes

As with the rapes dominate metropolitan list of courts sentenced highest number of gang rapes in the past five years, again with the interesting exception was the Falun (Dalarna) where it then sentenced more than gang rape fields Gothenburg and Malmö. It is possible to interpret the list on the left as a ranking of the areas in Sweden, the risk is highest of assault rape. In per capita terms, the risk is obviously the biggest around Borlänge and Falun both for group and assault.

District cour	District courts and the number of convicted gang rapes 2012-2017									
Solna	18	Västmanland	8	Vaxjo	4	Hudiksvall	2	Ångermanland :	2	
Uppsala	17	Stockholm 6		Orebro	4	Jonkoping	2	Gotland	1	
Falu	14	Ystad	6	Eskilstuna	3	Linkoping	2	Grove	1	
14 Gothenbu	ırg	Boras	5	Skelleftea	3	Nacka	2	Skaraborg	1	
Södertörn 10) Malmö		4	Ostersund	3	Norrkoping	2	-		
Eksjö	9	Sodertalje	4	Helsingborg	2	Varberg	2			

The table below shows the proportion of rapists acting in groups to the total number of rape convictions for each court areas. Ystad peaks unchallenged this list, followed somewhat unexpectedly Eksjö (Eastern Michigan), before we get into a real metropolitan area of Uppsala. So it is possible to observe that living outside metropolitan areas are not a guarantee of avoiding gang rape, but judging by the statistics are some areas safer than others from that particular regard.

Alphabetical list of district courts are not condemned any gang rape:
Alingsås Attunda, Blekinge, Gällivare, Gävle, Halmstad, Hässleholm, Kalmar, Kristianstad, Luleå, Lycksele, Mora, Nykoping, Sundsvall, Uddevalla, Umeå, Vanersborg, Varmland

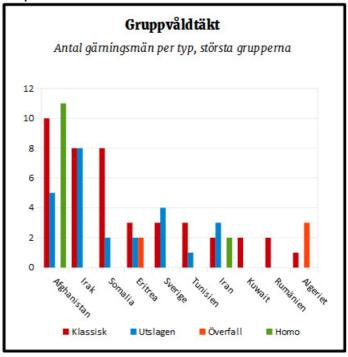


Type of gang rape divided by country group

Afghans are unchallenged leadership that group of countries with the most doomed gruppvåldtäkts- male - 85 convicted is 26 Afghans. Iraqis, however, has been convicted of anything more gang rapes where the victim is a woman.

The statistics partially overlaps with the rapes when there are cases where a group of perpetrators attacked one of them completely unknown woman. It is interesting to Afghans, despite a huge overrepresented representation of gang rape, still not convicted of that group to have assaulted and raped foreign women.

For reasons of space visualizes the diagram the ten largest groups, while detailed information for all countries and types in the table.



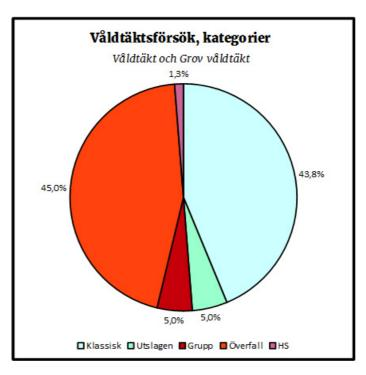
Country	Classic rasi	h Assault Homo)	
Afghanistan	10	5		11
Algeria	1		3	
Bolivia	1			
Colombia	1	1		
eritrea	3	2	2	
Ethiopia	1			
Finland	1			
Ghana	1			
Iraq	8	8		
Iran	2	3		2
Jordan	1			
Kuwait	2			
Lebanon	1			
Morocco	1		2	
Palestine		1		
Poland		1		
Romania	2			
somalia	8	2		
sudan			1	
Sweden	3	4		
Syria			1	
Tunisia	3	1		
Turkey	1	1	1	

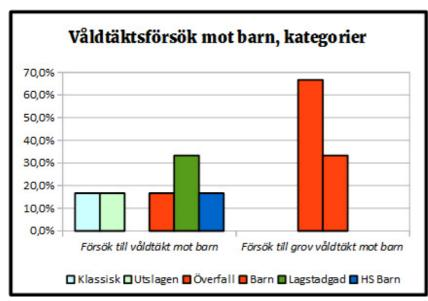
Attempted rape

Around half of attempted rape against adults, assaults against women of foreign offenders, which in these cases successfully averted before the rape is completed. It belongs to the circumstances of offenders who fall victim outdoors have a higher chance of being stopped by witnesses.

The second half of scarce rape attempt targeting a stroke victim, whether it is alcohol, sleeping or other causes.

There is also a relatively small part AN offenders who participated in the gang rape but deemed not fully participated in the rape and therefore convicted of attempted crime.





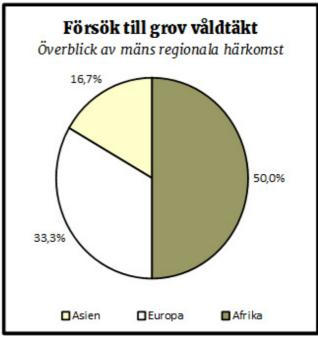
There are 80 judgments for attempted rape (both normal and coarse) The survey of a, however, consists attempted rape against children single analogue of 9 judgments contained for the bar graph. Can not say as much about them, especially since there is wide spread in the categories. Perhaps it would have been to say that most of the serious attempted rape against children are over- case of girls in their early teens, as it is the only category that stands out, but the

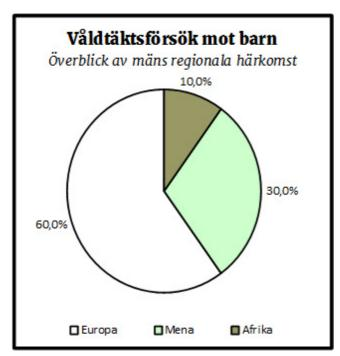
coarse rubric consists of only 3 sentences.

The regional overview of offenders convicted of attempted rape show interesting differences compared to the completed rubriceringar. Fewer Europeans convicted of attempted rape than for rape, however, the number of Europeans who have been sentenced for attempted the larger crime. Europeans share for attempted child rape is slightly lower than completed.

More Africans convicted of attempted rape and especially attempts to rape compared with completed fracture.







It is possible to speculate on the cause of the well Constantly many more Africans convicted of attempted aggravated rape than for completed rape.

Perhaps the most likely reason is that almost half of attempted aggravated rape and assault that Africans have a high over- representation to the rapes, if we look at the statistics in previous chapters.

At the same time, it should be pointed out, as evidenced by the last region diagram, relatively few Africans trying to rape children; however, there are in that category a few down- nasty attempted assault rape of children in all-Swedish offenders.

It should of course still be seen in relation to men of European descent make up 90 percent of the male population living in Sweden and is therefore, as in the

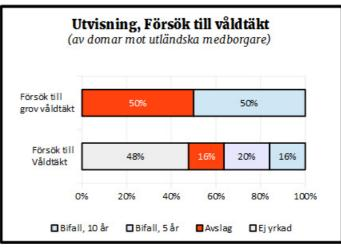
Most sex crimes, far from being near to represent 90% of convicted offenders.

Expulsion as part of våldtäktsförsöksdom

Prosecutor seeks not expulsion in almost half the cases concerning the attempted rape of the normal rate, even though the accused is not a Swedish citizen.

The culprits expelled in more than every three cases (36%), but with only five to ten years. Then they can return and seek asylum again, according to current regulations.

There are two serious attempts crimes committed by foreign nationals. Deportation claim was rejected in one case but granted in the second decade.



A night out in Multicultural Sweden, August 4 2015. Sandra and her friends Sammy and Tobias had been at the pub. On the way home through the city park, they met an Afghan who wanted to treat them to spirits. They ignored him. Tobias sat in his car while Sandra peed behind a hedge. When Sammy saw the man from the past.

Soon after slamming the man to Sammy in the head with a liquor bottle so he falls down. Sandra starts screaming but soon got yourself a blow in the back of the head. Afghan lay then on her and tried to rape her.

During the trial, the prosecutor insisted on the penalty, which was rejected by the law because they saw AN Afghan had strong links to Swedish society.

Linköping TR B 3989-15, 2016-05-19

Penalties for rape attempt

Attempted						
Rape						
Conditional,	1					
Daily rates						
Probation	2					
youth	1					
Youth, young	2					
offenders						
Sl.uv. 3 months 1						
Sl.uv. 4 months 1 Sl.uv.						
6 months 1 8 months						
	3					
9 months	1					
10 months	5					
1 year	17					
1 year 2 months 1 1 y	ear 3					
months 13:01 years 4						
months 4 1 year 6 mo	nths					
11 1 year 7 months 1	:01					
a.m. years 8 months	1 2					
years						
	6					
2 years 6 months 1 3 D	oes					
	1					

Attempted rape						
offeendike syloung						
3 months	1					
3 years	2					
4 years	1					
5 years	1					

The most common straffer for those convicted of attempted rape is one year in prison, then penalty of up to two years. Mean sentence is 1 year 3½ months. Some cases have also been sentenced to three years, which is also the most common punishment for serious rubric.

The average value of the penalty for attempted rape is two years 6½ months. (Closed juvenile were not counted in the averages.)

Coarse attempted rape against children which resulted in the prison consisted of three judgments that advance shared out according to the chart below.

Probation is the most common sentence for attempted rape against children of normal rate.

Attempted child rape							
Probation	4						
Youth and young offenders	1						
1 Year 6 Months	2						

Attempted aggravated rape of a						
child						
Forensic Psychiatric Care	1					
2 years	1					
4 years 6 months	1					

After a nice night on the town with friends during the holiday season in 2015 walked the woman in the early morning home alone through Stockholm. The comrades had traditionally partied at several venues in the city. Suddenly she felt someone pulled the jack collar from behind, soon after she was punched in the head that was so hard that she fell down. Lying on her stomach, she was flooded by more punches to the head. Death Fear grabbed her before she lost consciousness. When she came round, she lay still on the ground in the middle of winter, the panties were on their knees and purse away.

The technical investigation led to a man from Uganda and stated that African had ejaculated in violence before the rape even started. Rodney Court of Appeal sentenced to five years in prison for attempted rape and robbery. The African had been given citizenship in 2002 and could not be expelled.

There were no more party nights on the town for the woman. Panic attacks came limiting both her freedom of movement and social interaction.

Svea HR B 3154-16, 2016-06-08

Type of attempted rape divided the country group

The table shows the number of convicted offenders by country, sorted in descending order according to the left-hand column.

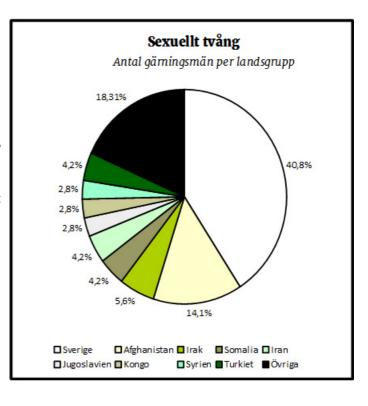
	Attempt to:			
Country	Rape	Aggravated rape	Child rape	Aggravated rape
Sweden	12	2	4	1
Iraq	12		1	1
Afghanistan	6	1		
eritrea	6	1	1	
somalia	6			
Turkey	4			
Finland	3			
Poland	3			
Ethiopia	3			
Mongolia	2			
Tunisia	2			
Portugal	1			
Slovakia	1			
gambia	1			
Congo	1			
senegal	1			
Bolivia	1			
Guatemala	1			
Egypt	1			
Lebanon	1			
Morocco	1			
Palestine	1			
Syria	1		1	
USA				1
Nigeria		1		
uganda		1		

sexual coercion

Rubric, which means exactly what it sounds, can be said to be between sexual assault and attempted rape. Many works were originally claimed that just try to rape, the Court found only constraint proven but not the intention.

The main country groups shown in the chart, while the regional overall view of all sentenced reported in the table. They both show an aggregating up of rubriceringar (Try, sexual assault and gross sexual compulsion.) Asia in this context is synonymous with Afghanistan.

Europe	52.9%		
Asia	14.3%		
Mean	21.4%		
Africa	8.6%		
South America 2.9%			



The expanded table below shows the number of convicted individuals, by country group and brottsrubrice- ring of countries with more than one person convicted.

Type of sexual coercion divided the country group					
	Sexual coercion att	rempt to sexual coercion	Aggravated sexual assault		
Sweden	25	1	3		
Afghanistan	5		5		
Iraq	4				
somalia	3				
Iran	2	1			
Turkey	2	1			
Yugoslavia	2				
Congo	2				
Syria	2				
Finland	1	1			

adopted offenders

The National Agency for Family and parenting support (MfoF) has supported the survey with statistics on how many children adopted to Sweden. Agency statistics were not disaggregated by sex, but a simple half is estimated to come close to how many adoptees who probably were boys. (SCB for detailed statistics, but only from 2000 onwards.)

The statistics, however, was divided annually, so it was possible to set a breakpoint in the past year, offenders born occurring in crime statistics as the basis for the survey. In other words, I did not take the adoptees born in 2002 or later because they do not appear among the doomed. The groups that were included are those with the most convicted perpetrator men who are adopted.

Number adopted until 2001,				
both gender	S			
Bolivia	376			
Brazil	739			
Chile	2175			
Colombia	4840			
Ecuador	384			
Philippines	218			
India	6540			
Sri Lanka	3388			
Korea	8048			
thailand	1651			
Poland	1386			
Vietnam The table belo Source: National	1409 ow shows both the Agency for Family			

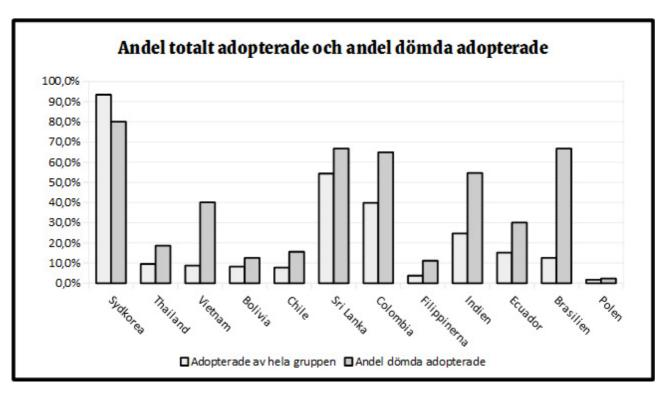
Children adopted to Sweden counted as foreign born in the SCB statistics. The table below shows both Source: National Agency for Family proportion of the male population for each country group's adopted, and the proportion of the male population for each country group's adopted, and the proportion of the male population for each country group's adopted, and the proportion of the male population for each country group's adopted, and the proportion of the male population for each country group's adopted, and the proportion of the male population for each country group's adopted, and the proportion of the male population for each country group's adopted, and the proportion of the male population for each country group's adopted, and the proportion of the male population for each country group's adopted, and the proportion of the male population for each country group's adopted, and the proportion of the male population for each country group's adopted, and the proportion of the male population for each country group's adopted, and the proportion of the male population for each country group's adopted, and the proportion of the male population for each country group's adopted and the proportion of the male population for each country group's adopted and the proportion of the male population for each country group's adopted by Swedish.

parents. 16 men with Bolivian descent have in this survey been convicted of sexual offenses. Of these 16 bolivians convicted of sexual was two adopted, which corresponds to 12.5%.

Country	Male population ac	Percentage adopted	
Bolivia	2290	188	8.2%
Brazil	2959	370	12.5%
Chile	14128	1088	7.7%
Colombia	6077	2420	39.8%
Ecuador	1269	192	15.1%
Philippines 2925	5	109	3.7%
India	13289	3270	24.6%
Poland	40700	693	1.7%
Sri Lanka	3121	1694	54.3%
South Korea	4308	4024	93.4%
thailand	8671	826	9.5%
Vietnam	8149	705	8.7%

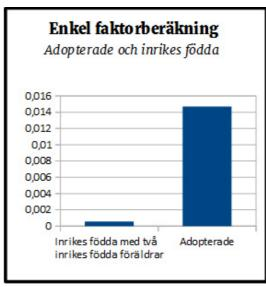
Percentage adopted by GM					
Overall, all offenses	attopting adopti	ive cash GM%			
16	2	12.5%			
6	4	66.7%			
45	7	15.6%			
37	24	64.9%			
10	3	30.0%			
9	1	11.1%			
11	6	54.5%			
44	1	2.3%			
9	6	66.7%			
10	8	80.0%			
27	5	18.5%			
5	2	40.0%			
Source: National Agency for Family and parenting support					

The study thus shows the surprising conclusion that adoptees offenders commit see- xualbrott greater extent than non-adopted men from the same group of countries. This relationship holds for almost all country groups, whether the men were born in Vietnam, Chile, Poland or any other country. The only exception is South Korea. The differences are clearly visible in the diagram, which illustrates the percentages from the table.



In 2002 lived 3,765,938 men with two native-born parents in Sweden, according to Statistics Sweden. 2150 convicted sex crimes in this study have been described preceded by men from the group, which is a little more than half. At the same time 15,579 men until 2001 adopted from the countries mentioned above; 229 sex crimes committed by adopted men from those countries.

A simplified factor calculation thus provides that it is 25 times more likely to be adopted men convicted of sex crimes than native-born men with two native-born parents.



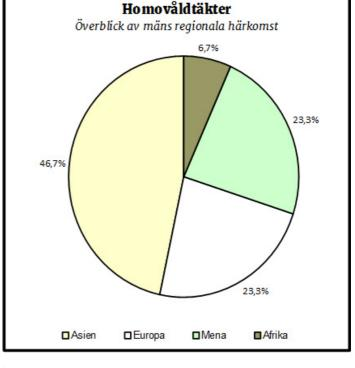
gay Rapes

Rape with a homosexual character mentioned in passing in the previous chapters and summarized thus in this.

Initially, it can be concluded that homosexual rape say as little about homosexuals as other rape say about heterosexual. Gay Rapes are often, but not always, more about power and humiliation than sexual desire.

The regional overview shows that men of Asian descent have committed half of homosexual rape in recent years. Asian descent in this respect is synonymous with the Afghans, who are the only group of countries from the region appeared in lesbian rape.

Remarkably, the other way is that no men with South American here- komst convicted for this category of rape. Although Africans have a low frequency

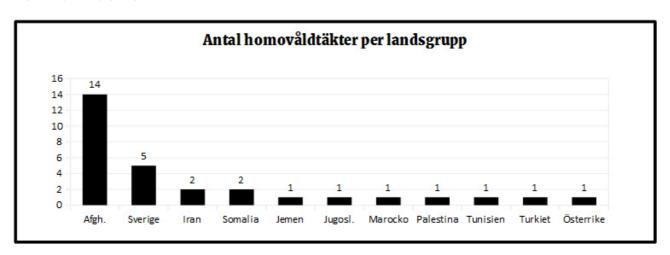


sequence compared to their representation at second rape.

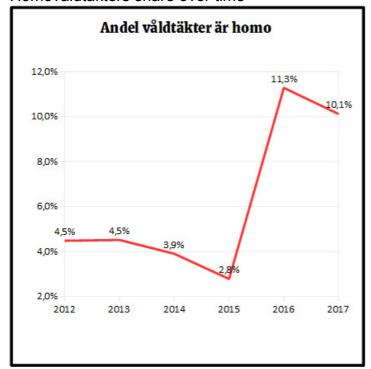
Put simply, it said Afghans commit half of homosexual rape while Arabs and Europeans committing a quarter.

Country groups' share of homosexual rape

The statistics on the number of homosexual rape by country group makes clear that Afghans are committing almost as many as the other groups together. Gay Rape appears to be an abuse by many different groups, especially many groups from the Arab world.



Homovåldtäkters share over time



From 2015 onwards, the convictions for homosexual rape, as a share of total rapes, has increased markedly. Before that average 3.7%, while the last two years is 10.7%. More than one in ten convicted rapist today then raped another man.

It would be hard to imagine allow the needle gon other explanation than the mass immigration of Afghans took place from 2014 onwards; because the investigation is over convictions, there is a natural delay between the offense and the final judgment.

Awarded gay rape on category and year appear more a presumed dad efficacy of Afghan mass immigration, when homosexual rapes that occur in the group has now become the most common category.

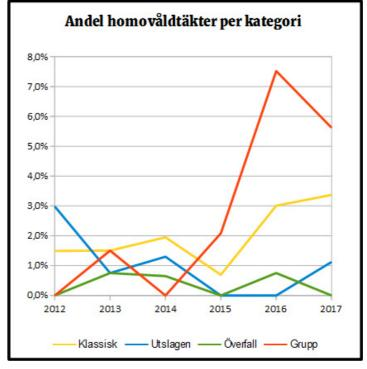
For 2016-2017 are,

as

average, 6.55% of all rapists sentenced to specifically have the group of men raped. As a percentage of homosexual rape is a group of rapists in the majority - in 2016 was 67% in group form and so far in 2017 is 56%

of sentenced.

It is in these cases is often to determine the victims' origins, at least in broad terms. The specific identity are usually covered by confidentiality but when the lawsuit states that the plaintiff has the interpreter needs in Dari or description of the act says that the rape occurred on asylantboende it is possible to draw clear conclusions. Of homovåldtäk- best group in this study, where the victim's origin could be ascertained, 80% of offenders convicted of group raped a foreign man.



Court Areas with the highest number of homosexual rape

Uppsala court area has judged far the most homo rapists, followed by Falun (Dalarna). Västmanland and Ystad has also condemned comparatively numerous, then appears Criminal et scattered across the country. It is noteworthy that metropolitan areas may not rank higher on the list, rather, they are underrepresented in relation to population size for this type of rape.

21 dishes things, fewer than half, have delivered homo rape case. Those who have not done it in alphabetical order:

Alingsås Attunda, Blekinge, Eskilstuna, Gotland, Gällivare, Gävle, Helsingborg, Hudiksvall, Hässleholm, Kalmar, Kristianstad, Lund, Lycksele, Mora, Nacka, Nyköping, Skellefteå, Sundsvall Sodertalje, Uddevalla, Umeå, Vanersborg, Varmland, Ostersund.

District courts and the number of convicted homosexual rape 2012-2017										
Uppsala	7	Halmstad	2	Södertörn	2	N	lorrkoping	1	Orebro	1
Falu	5	Linköping	2	Vaxjo	2	s	karaborg	1	'-	
Västmanland 3	3	Lulea	2	Eksjö	1	S	tockholm	1		
Ystad	3	Malmo	2	Gothenburg	1	V	arberg	1		
Boras	2	Solna	2	Jonkoping	1	Α	ngermanland	1		

The table below shows the proportion of homo rapists to the total number of rape convictions for each court areas. Ystad tops the list with nearly one in three have assaulted a male victim. Uppsala is still high even in this comparison.

District courts - percent of convicted rape is homosexual rape 2012-2017				
Ystad	30.0% Falun	9.1% Varberg	4.8% Ångermanl. 3.79	% 1.1% Gothenbu
Uppsala	14.6% Västma	ınl. 8.8% Malmo	4.4% 3.4% Norrköping	g
Lulea	14.3% Växjö	8.0% 4.3% Jönköping Ör	ebro	2.6%
Halmstad 13	3.3% Eksjö	5.3% Sd <mark>lna</mark>	3.8% Södenörn	1.8%
Boras	9.1%	Linköping Skaraborg 5.3% 3.7% 1.8% S	Stockholm	

"We'd still so, like to see the entire context in which our name possibly then would figure, so if you can send the full draft report. Thanks!"

The last e-mail from the Press Office for a well-known LGBT organization, as not nearly wanted clarified what this draft would be - but they had perhaps a premonition. The organization had been served on the statistics of homosexual rape in advance and asked to comment.

Type of homosexual rape divided into courts

Gay Rapes targeting a particular type of victim and is not an all-encompassing category of rapes in the same way as assaults and group. Therefore, it is possible to examine the distribution of categories.

It appears that homosexual gang rape is a great reason to Uppsala ranks high overall and that Ystad has the highest percentage homosexual rape relative to the total number of rapes.

District courts - number of homosexual rape by the court and category							
2012-2017 Courts							
	Classic rash Assault Group						
Boras				2			
Eksjö		1					
Falu	1		1	3			
Gothenburg			1				
Halmstad	2						
Jonkoping	1						
Linkoping		2					
Lulea	1	1					
Malmo	2						
Norrkoping			1				
Skaraborg	1						
Solna				2			
Stockholm	1						
Södertörn	1	1					
Uppsala	2			5			
Varberg	1						
Västmanland				3			
Vaxjo				2			
Ystad				3			
Angermanland 1							
Örebro		1					

Type of homosexual rape divided the country group

Classic rash Assault Group					
	Ciassi	- Tasii Assa	————	<u> </u>	
Afghanistan 2			1	11	
Iran				2	
Yemen	1				
Yugoslavia 1					
Morocco	1				
Palestine		1			
somalia	1		1		
Sweden	4	1			
Tunisia	1				
Turkey		1			
Austria		1			

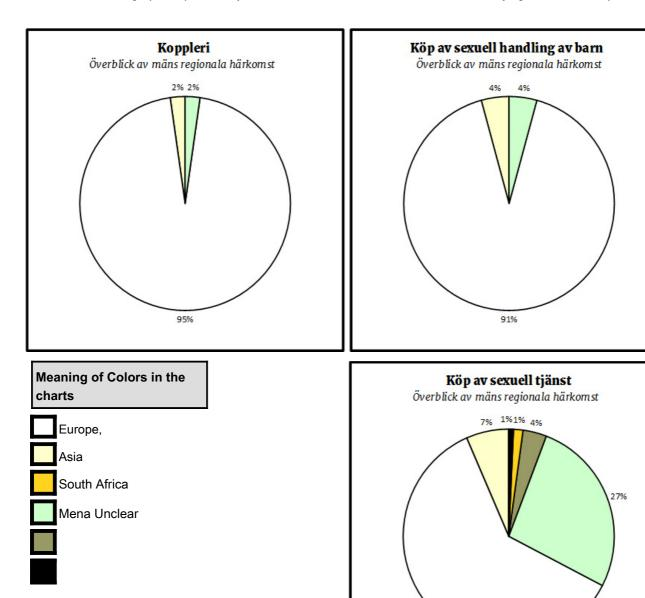
43% of sentenced homo rapes of adult victims group is rape; of these, 85% committed by Afghans.

It may be mentioned in conclusion that 1.4% of the judges for attempted rape was gay. The diagram in the chapter showed 1.3% since the counted together two cations and the heading coarse rape trials against adult missing.

Prostitution

Prostitution Crime comprised of three huvudrubriceringar; procuring, purchase of sexual services and the purchase of sexual acts from children. Three related rubriceringar also occur in the form of Aggravated procuring and attempted purchase of sexual services / action. There are also some very unusual rubriceringar, concerning an Iraqi who was convicted of complicity in the purchase of sexual services (to have just driven a companion) and a Swedish convicted of Attempted procuring.

Offenders convicted of having been involved in any form of pimping is 95.5% of Europeans. Similarly, 91.5% of those who attempted or completed sex purchase of teenagers European backgrounds, however, many overseas males in terms of its demographics, particularly from the Middle East have been convicted of buying sex from adult prostitutes.



61%

(Children in this context is virtually synonymous with teenagers over 15 years, otherwise the rubric Rape of a child.)

Country groups' share of the convicted for prostitution offenses 2012-2017

Broken down by country, 57% of men convicted of pimping offenses in recent years, Romanians, while they represent only 0.72% of those convicted of buying sexual services. Although then 95% of pandering crimes committed by Europeans are Swedish men for only a quarter.

Judges for the purchase of sexual services is spread across many countries and groups suggest that the crime is a widespread phenomenon. The preponderance of Iraqi men, the number of individuals, however out of the statistics.

For similar offenses against younger prostitutes, purchase of sexual acts from children, is the representation of the Swedes out of the statistics. Children in this context means people between 15 and 18 years. Since the sexual authority in Sweden starting at 15 years and in the case of voluntary action, it is thus the actual payment is illegal.

procuring	
Romania	25
Sweden	11
Lithuania	3
Finland	2
UK	1
thailand	1
Tunisia	1

The purchase of sexual a	cts from children
Sweden	41
Finland	2
Afghanistan	1
Iraq	1
Turkey	1
Vietnam	1

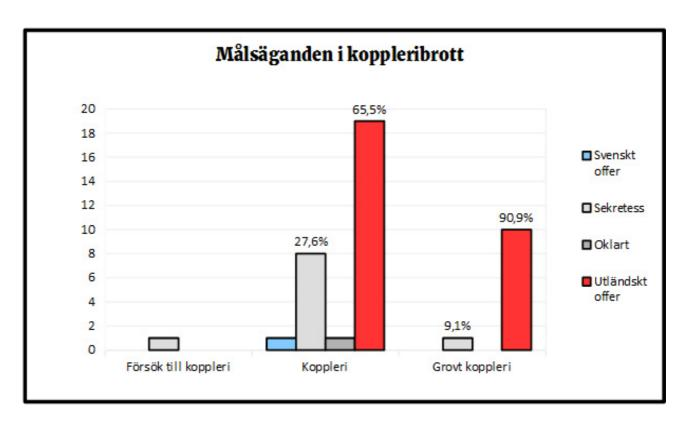
Purchase of se	xual serv	ices						
Sweden	63	Lebanon 3	somalia	2	eritrea	1	Romania	1
Iraq	20	Finland 2	Sri Lanka	2	Estonia	1	Russia	1
Yugoslavia 7		Gambia 2	South Korea	2	Philippine	es 1	Spain	1
Poland	5	Morocco 2	thailand	2	India	1	Tunisia	1
Turkey	5	Palestine 2	Algeria	1	Italy	1	Vietnam	1
Iran	3	Peru 2	Denmark	1	Lithuania	1	unclear	1

The tables totaling rubriceringar related to its major crimes Examples include a Aggravated procuring procuring. A complete breakdown of countries and offense at the end of the chapter.

The plaintiff in procuring

Pimping is one of the few sexual offenses where the plaintiff's identity as a rule, are not subject to confidentiality, which allows the study of the victims. I have respect for the victims not dug very deep, but the categorization is based on the names and circumstances mentioned in each sentence.

There are plaintiffs in 41 of 44 procuring and their wide ranging descent distributed as the chart below.



91% of the victims of judgments gross procuring is foreign, and almost two thirds of victims in procuring of the normal rate.

The statistics reflect a common practice among mainly Romanian men to travel here already with women prostitutes from their homeland to sell sex. The men arrange accommodation, manages the contact with customers and posting ads on escort sites. However, it is also frequent that women from the men's home country lured here under the pretense that they will work with the cleaning and the like, but well ahead, they become deprived of his passport and set the switch's control.

As stated in the country, the statistics are far from anyone convicted of procuring Romanians but similar approach has also been used by other groups of countries.

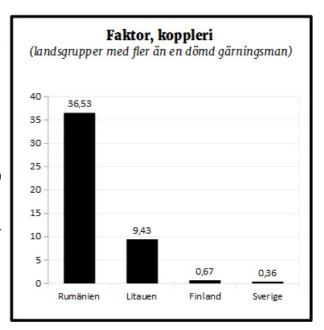
Country groups factor for prostitution offenses

Through what appears to be organized and systematic prostituion brought here by the Romanian women have also Romanian male one inconceivably high factor of 36.53 for procuring. In other words, over a hundred times more likely to be a Romanian man sentenced for procuring than Swedish.

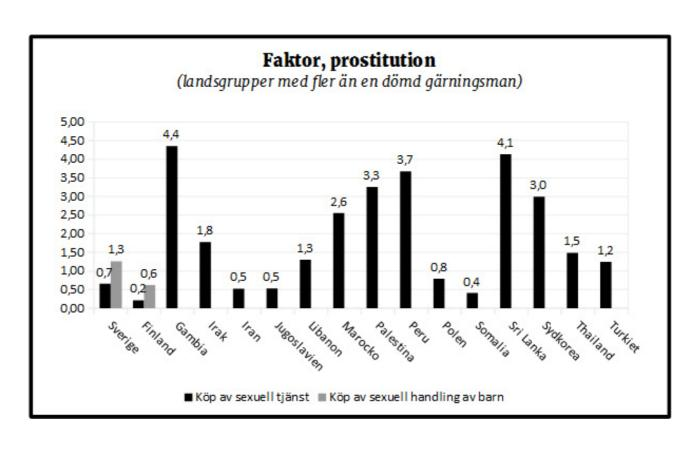
Although Lithuanian men have a high factor of what it seems, the same causes but to a much smaller scale than organized Romanian prostitution.

Swedish men, on the other hand, a maximum factor of the offense purchase of sexual acts from children.

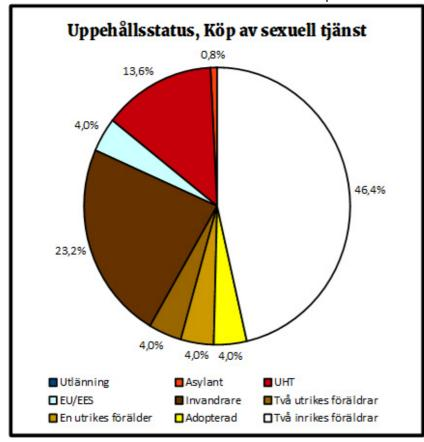
Those most likely to buy sexual services by adults is in turn Gambians, Sri Lankans and peruvianer. This crime, however, is distributed relatively evenly across many



groups of countries and the biggest reason for the speech, the male population size - Iraqis thus has a relatively low factor, even though they are the largest group of buyers of sex second only Swedish men, in terms of individuals.



The residence status of offenders convicted of sex purchases



Every other sex buyers is Swedish, which is not surprising given the statistics that have already been reported. More surprising is that every seventh man sentenced for purchase of sexual services is asylant or have been given residence permits and therefore in most cases, their livelihood from the Migration Board.

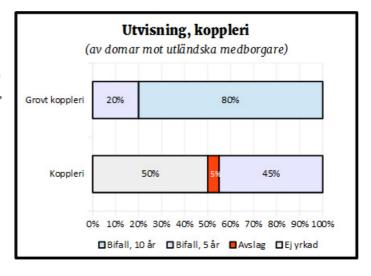
A third of the sex buyers are immigrants in the first or second generation.

The residence status of the other two classification are, procuring and purchase of sexual acts from children, is irrelevant when most crimes in the categories committed by Swedes and other EU medborga- re whose status is evident by their country group.

Expulsion as part of koppleridom

Procuring a particularly high fre- quency of both requested and granted the expulsion part of the sentence. 45% of foreign nationals convicted of the normal degree of procuring expelled - for the coarse rubrice- ring it all. There are several reasons for this, one is that most convicted foreigners are EU nationals and there are no impediments to enforcement of deportation connections to those countries.

No requests for deportation have been made for any of buying sex crimes, which is probably due to the Prosecutor from the outset sought only fines and



which does not include the possibility to claim deportation. The statistics for expulsions are otherwise only offenders who lack Swedish citizenship.

Penalties for prostitution offenses

The most common penalty for procuring of the normal degree is a six month prison with relatively even spread both over and under the other prison. Those who are sentenced to prison for procuring sheep averaging just under nine (8.83) months imprisonment, to divulge the length of the penalty, split by offenders who are sentenced to prison.

Most convicted of Aggravated procuring gets two years in prison, which is the minimum punishment for this category. The mean prison sentences is just under 2 years 2 months (2.18).

Courts can sentence up to eight years in prison for serious crime, but the penalty values will not be in the vicinity of the upper layer. You can ask what would be required to courts would impose penalties on the scale that legislators made available.

Offenders who buy sexual services of young people sentenced in most cases to probation, corrective, but prison sentences occur and then in an even spread of penalties. Those who are sentenced to prison for the purchase of sexual acts from children get averaged nearly five months (4.75), while those convicted of attempted crime will have three and a half months. Counting together rubric cars will average about 4 months 1 week (4.3).

No convicted of buying sexual services of adults in this study have been sentenced to prison. The penalty can be statistically rounded to only a fine.

Penalties Procuring	g			
Conditional, Daily rates	1	4 months	3	1 year 3 months 2
Conditional, Citizenship 1		5 months	1	1 years 8 months 1
probation 3		6 months	5	2 years 1
Probation, Community Service	1	8 months	4	
2 months	2	1 year	2	
3 months	1	1 year 2 months 2		

Penalties Aggravated pro	ocuring
2 years	4
2 years 6 months	1
2 years 8 months	2
3 years	1
3 years 8 months	1
4 years	2

Attempted purchase of	sexual
acts from children	
Daily rates	6
Probation	3
2 months	2
3 months	1

The purchase of sex	ual acts	fro	om children	
Daily rates	1		Probation, communi	ty
Conditional	1		2 months	1
Conditional, Daily rates	6		3 months	1
Conditional, Community Service	8		6 months	1
Probation	12		8 months	1

Purchase of sexual services	•
Daily rates	122
Conditional	1
Conditional, day-fine 1	
Probation	1

Type of prostitution crimes divided the country group

Finally recognized here the exact distribution of convicted individuals in the group of countries and major offenses.

procuring Crime			
Country	Attempted procuring	Aggravated pimping procu	
Sweden	1	9	1
Finland		2	
Lithuania		1	2
Romania		17	8
UK		1	
thailand		1	
Tunisia		1	

The purchase o	f sexual acts from child	ren
Country	Attempted purchase of sexual acts from children	The purchase of sexual acts from children
Sweden	10	31
Afghanistan 1		
Finland		2
Iraq		1
Turkey	1	
Vietnam		1

Purchase of sexual	services		
Country	Attempted purchase of sexual services	_	sexual
Sweden	5		58
Algeria			1
Denmark			1
eritrea			1
Estonia			1
Philippines			1
Finland			2
gambia			2
India			1
Iraq	1	1	18
Iran			3
Italy			1
Yugoslavia 1			6
Lebanon	1		2
Lithuania	1		

Country	•	Aiding the purchase of sexual services	sexual
Morocco			2
Palestine			2
Peru			2
Poland	1		4
Romania			1
Russia			1
somalia			2
Spain			1
Sri Lanka			2
South Korea	1		1
thailand			2
Tunisia			1
Turkey	1		4
Vietnam			1
unclear			1

other sexual offenses

The survey detailed study sexual assault, rape and child rape because these crimes, in that order, are the most common judges. The majority of sex crimes convictions have any of the three specific classification area. Coarse rape crimes are uncommon, but are included because they are relevant to the rape of the normal rate. It makes both crimes interesting in themselves and also lend themselves to deeper statistics. There are other relatively common sexual crimes that may be of interest to mention.

Less rape

Some rape is considered less serious. The study includes 40 judgments under the rubric, compared with 616 judgments grouped under the normal degree. The penalty will VAN course, one year in prison over two years for the rape of the normal rate. This often involves brief chain of events and / or abuse

Less rap	е
Overview o	
Europe	67.5%
Mean	12.5%
South Ameri	ca 7.5%
Africa	5.0%
Asia	2.5%
unclear	5.0%

occurred when the victim put to sleep. Rubric is sometimes used in the crime convicted, but often it is mentioned only in the grounds that the offense is considered less serious.

Both Europeans regional group and particularly Swedish country group as judged more often for the less serious form of rape compared with coarser rubriceringar. Swedish men, which constitutes 69.23% of the male population does not reach up to the same representation for this form of rape, either.

Of the 761 total rape judges, both less coarse, normal degree of rough, they are less serious rapes only 5.3%, and would have very little impact on the statistics of the coarser classification area.

Child pornography offenses

Europeans share of convicted of child pornography offenses is near or even slightly above the percentage of the population, which is 90.1%. Swedes country group is above its share of the male population, which is 69.23%. For these crimes, therefore, there is an over-representation of Europeans and especially the Swedes.

Table of country groups counting only groups with more than one person convicted. The three classification were for child pornography offenses - small, normal grade and coarse - are counted in the tables.

Child porno	graphy offen	ses	
Overview of men's regional origin		Country grou	ps' share of the
Europe	91.3%	Sweden	80.1%
Asia	2.5%	Denmark 2	5%
Mean	2.5%	Finland	2.5%
South Americ	ca 1.9%	Germany 1	.9%
Africa	0.6%	India	1.2%
unclear	1.2%	Iraq	1.2%
		unclear	1.2%

Exploitation of children for sexual posing

The offense usually takes place by offenders capable young victims to pose for pictures as they then send, or directly in webcam. Sometimes posing pictures or movies created in the physical presence, but then "trumfas" crime usually of felonies in the survey.

Nearly four out of five convicted offenders are Swedes with Swedish-born parents, which, like child pornography offenses gives an over-representation in relation to the male population size.

Exploitation	n of children
Overview of	men's
regional ori	gin
Europe	89.4%
South America	a 4.4%
Mean	3.5%
Asia	1.8%
Africa	0.9%

for sexual posing			
	Country groups' sha	re of the	
	doomed		
	Sweden	78.8%	
	Norway	2.7%	
	Chile	1.8%	
	Colombia	1.8%	
	Denmark	1.8%	
	Finland	1.8%	
	Turkey	1.8%	

It is possible to speculate on the causes of Swedes over-represented in these crime rubriceringar. One can see a correlation that Swedish men increasingly passive commit sexual offenses. The definition of passive differs obviously from crime to crime, but the general impression is, for example, that Swedish men increasingly capable young victims pose via the internet while abroad increasingly committing physical rape of the same type of victim.

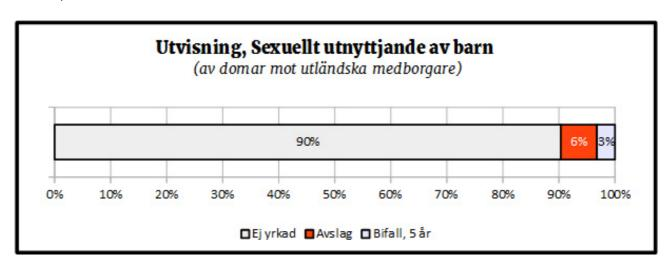
Prosecutors have not claimed the penalty under any circumstances for the three classification are attempts, normal and rough committed by foreign nationals.

Sexual exploitation of children

Like the rubric Rape is a *less rough* variant Rape of a child the like of the variant called the sexual exploitation of children. Courts judges sometimes under this rubric when the age difference between the perpetrator and the victim is minor and the sexual acts are voluntary. Swedish male reaches almost up to their share of the population, therefore against the Europeans as a whole is under-represented compared with other regions.

Sexual exp	ploitation of ch
Overview o	
Europe	76.9%
Mean	7.7%
sia	5.9%
South Ameri	ica 5.6%
Africa 3.3%	

Only 3% of judgments result in expulsion. In nine out of ten cases against foreigners seeks prosecution even deportation if convicted.



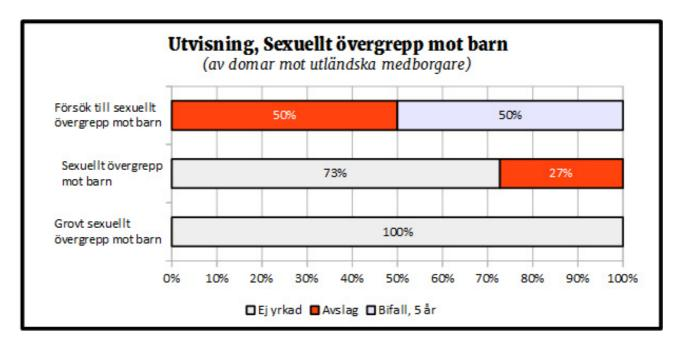
Sexual abuse of children

This classification can be said to be between sexual ofredan- and the Rape of a child. With a total of 179 judgments, in- cluding attempts offenses and serious crime, it is less common than the total of 529 judges for the categorization are Rape of a child. In terms of regions commit Europeans 83.8% percent of

Sexual abuse of children				
Overview regional o				
Europe	83.8%			
Mean	6.7%			
Asia	2.2%			
Africa	1.7%			
Other	0.6%			
	•			

these crimes; speaking to groups of countries condemned Swedish men in 76.5% of cases.

It is rare that a prosecutor seeks deportation of foreigners convicted of this crime, and in only one case of attempted crimes, have been given expulsion acclaim.



Weighs together all rubriceringar for both assault and rape of a child, from the attempt to sexually abuse children Aggravated rape against children, the distribution shown in the table below.

Overall integration of child rape and sexual abuse of children						
	verview of men's Gountry groups proportion of sentenced (the groups of most individuals convicted) egional origin					
Europe	74.9%	Sweden	63.7%	Yugoslavia 1	.4% Norway	1.09
Mean	8.8%	Afghanistan	4.4%	somalia	1.4% Peru	1.0
Asia	6.6%	Iraq	3.2%	Iran	1.3% Germany	0.8
South Americ	ca 5.8%	Finland	2.0%	thailand	1.3% Colombia	0.79
Africa	3.2%	Denmark	1.6%	Syria	1.1% Poland	0.79
Other	0.7%	Chile	1.4%	Lebanon	1.0% 0.7% Romania	

about the survey

The survey is based on the conviction District Court convictions for sexual offenses issued between 2012 and 2017. The guilty verdicts have been discarded. I have also sorted out judgments where the offense was reclassified as not being sexual crimes, such as sexual molestation convicted of molestation, except for some isolated cases that still have sexual imprinting. The case has thus understood the debt issue but the court changed the rubric of offender convicted of what the prosecution originally requested.

Courts cull criminal convictions after five years, which means they can not take part in digital. Therefore, the examination generally only judgments of the other half of 2012. While lacking judgments of the last quarter of 2017 because the survey was done before then.

The study includes 100% of all sexual judgments from 40 of 46 dishes thing during the time period. No data are available for Haparanda and Norrtälje District Court because they refused to cooperate. The few convictions are from the courts is derived almost exclusively from the courts of appeal. Judgments of the four other things dishes are represented in varying degrees, according to the following summary; rape convictions in this context means all variants of the rubric, such as the attempt, rough, less coarse and against children.

Attunda 68% (rape judgments 93%)
Gothenburg 51% (rape judgments 87%) 88%
Stockholm (rape judgments 100%) Ystad
78% (rape judgments 65%)

Courts of Appeal

When more current information was available from the Court of Appeal judgments, the judgments given preference. It happens that the appeal courts change an acquittal, and then I sorted them out. Data were deleted for individual offenders acquitted in the Court of Appeal in the judgment with more than one perpetrator. It is common for a suspect acquitted in both the District Court and Court of Appeal and then was no judgment whatsoever.

Courts of appeal have shown different degrees of cooperation; Svea, Gota and Northern Norrland has been very instrumental, Skåne and Blekinge somewhere in the middle, while Norrland and Västra barely wanted to cooperate at all.

Issues and challenges

District courts have so-called target list where all the trials noted. The first step was to get to sent me such lists from the respective district court. Courts lacks a coherent policy for this. Both the spirit of cooperation and expertise to develop a reliable list varies from court to court. Sometimes there is not even a uniform policy in the same district court, but they give different answers depending on who is responsible. Some things dishes deselect columns with reference to the Data Act other things dishes sends all the columns. Some just sends lists in PDF format, while others broadcast in Excel, which is easier to handle; I developed some expertise in the conversion of PDF tables to Excel, which undoubtedly was an interesting challenge.

By district arbitrary handling of målförteckningar provides a measure of uncertainty, so when I state that the study has 100% of sexual offense convictions from 40 of the 46 district courts, it means 100% of the judgments I am aware of. Goals that may not been in målförteckningar was invisible to me. A recurring problem has just been to some district courts sent målförteckningar where judgments clearly lacking. I realized that because I sometimes asked for a collection of sex crimes convictions court its choice chronologically, and then been able to compare with målförteckningar and is satisfied that the missing. District courts have been unable to provide any justification for the missing target numbers and because I myself am not familiar with how their målförteckningssystem work, I have also no explanation.

A further problem is that målförteckningar often lists only the most serious offense, followed by the abbreviation "mm" to indicate the indictment contains more rubriceringar. A typical example is the crime of aggravated a woman who often trumps Rape in målförteckningar. I can only take note of a certain number of judgments of each district court free of charge and it has rarely been an opportunity for me to look deeper into the "more". I have taken some steps to alleviate the problem, which is to request target number where it is grouped under "rough kvinnofridskränk- equipment, etc.," and asked the courts to choose sex crimes convictions in chronological order. Unfortunately, the failure of judicial decisions for this reason beyond my control and can not be completely solved. However I do not see that the loss would have no statistical impact one way or the other. I have the impression it is around 10% probability that gross violations of women also contains rough classification and the judges have been included in the survey.

Women convicted of sex crimes can also be said to be a problem in the sense that I'm not sure if they should be included or not. They account for roughly a conviction of 500. They are included in the source data, it presents so few people that it is not meaningful to compile statistics on them.

Discontinued polities

To obtain factor for a group I compare with how many men were born in a particular country live in Sweden, based on data from Statistics Sweden. A statistical problem is that many are born in countries which have since broken up. This is particularly true of Yugoslavia but also Czechoslovakia and the Soviet Union.

My first thought was to distribute eg the 33440 men living in Sweden with the birth of Yugoslavia on the different countries that exist now. SCB informed me, however, that it is impossible to find out how these groups were distributed across the country. The same problem applies to any individual who was born in the brief polity Serbia and Montenegro. Therefore, I simplified the statistics in the case so that all offenders born in countries belonging to the former Yugoslavia are compared with the combined population. This applies regardless of whether the perpetrator had been born in such a country before or after the formation of the state of Yugoslavia broke up.

Furthermore, I imposed a male born in the former Soviet country on Russia group. Finally, I divided up the group born in Czechoslovakia and imposed a half of the Czech Republic and half of Slovakia.

I confess that it is not a perfect solution, but it is the only solution that is available in the absence of deeper statistics on groups born in the state of thought that no longer exists. It is unfortunate because the propensity to commit sex crimes appear to differ drastically tightened specifically different parts of former Yugoslavia.

adoptees

Offenders according to the Tax details have Swedish names, were born abroad but whose parents were born in Sweden can be assumed to be adopted. Adoption Status is otherwise confidential and the Tax Agency does not confirm or deny the task. There are certainly cases where foreign offenders switched to Swedish names, but their parents were not born in Sweden. I compare doomed to statistics from the National Agency for Family and parenting support, MfoF; they do not differentiate between boys and girls, because I halved their figures for the number adopted from the country.

What can be compared?

The study focused on convicted offenders, which can not be directly compared with the number of reported crimes. A rapist can be convicted of two rapes in the same judgment, the other two convicted rapists to the same gang. Sometimes sentenced a tafsare for crimes against multiple victims, sometimes sentenced tafsare several times at separate trials for crimes against individuals. How is the flasher who pulls her sex to a group of women, it is a crime or is it more? I reached early realization that if I had the ambition to map crimes so carefully study had taken an unreasonably long time. This type of study should be made of good, with all the resources and tools belonging to mandate an authority.

All ages given in the survey applies when the judgment was given in court regardless of where the offenses occurred. This is also to avoid unnecessary complexity. Even if there are convictions for crimes committed as far back as the 90th century, so it can be assumed norm is one or at most a few years' delay from the opportunities for crime.

Lagändringars effect on the statistics

Rape law was tightened in 2013 so that the victim no longer needed to be in *helpless* state, but it is enough *particularly vulnerable* situation. This expansion affects the assessment of cases in this study were included in the category rash. Europeans and especially Swedes commit this category of rape to a greater extent than other groups, because one would have expected that the Swedish men's share of convicted rapists would increase over time, but this has not been the case. On the contrary, the proportion has fallen sharply over the past two years.

sentencing

Usually, only the most powerful penalty in the survey, so if an offender is sentenced to one month in prison and probation falls later removed. Sentenced person to probation and various probation saving interventions are counted only probation. It is to simplify the statistical run and that it does not play a very big role compared to the more powerful penalty.

Unusual crime

When the study is trying to cover all sexual crimes, it is natural that some odd crime brings. One example is the Sexual intercourse with an offspring, ie voluntary incest between adults. I have not looked closely at these crimes because they are judged so sporadically that well Constantly little can be said about them. The rare crimes (maximum two convicted cases) are:

Incitement of rape against children / child rape / rape Attempted procuring

Attempts to less aggravated rape

Aggravated sexual abuse of dependent person Complicity in rape against children / child rape / rape complicity in grave procuring Complicity purchase of sexual services Complicity sexual abuse of children Sexual intercourse with descendant

Conclusion

According to the National Crime Prevention Council 6720 reported rapes in 2016. This means that if you put 80 minutes to read this study has managed to be another rape anywhere in Sweden. Only a fraction of reported rapes, an estimated one in twenty, leading up to the trial.

It is partly a question of resources and severe punishment, but largely rape epidemic an imported problem. The parties that made possible the present situation was through BRÅ previous reports fully aware of the dangers of mass immigration from the third world. They thought it was worth the increased suffering of the indigenous people so that they could build their multicultural utopia, the hell that others are now trying to put things right.

As I mentioned in the introduction, I do not claim to be impartial in the matter, but I claim that the source data is correct and that the selection of judgments are fair and as complete as humanly possible.

I assume, however, that the survey will either try to be exceeded to death, or relativized by imagination all available means. Relativists struggling but uphill since the survey only includes convictions where the debt issue is not open to interpretation. Usually study reported crimes and then relativists use imaginative concept of "increased propensity" to meet the facts of the gate. It is so popular imagination the term "murdered kertal" is rarely used after it became widely known how much of the criminal elite minions stand for. Phenomena such as increased propensity and unreported cases are obvious, but

"Research on violent crime, which includes rape, shows that the main reason is that there are socio-economic differences between the major- ity Swedes and those of foreign origin."

- Jerzy Sarnecki, Metro January 15, 2016

that is characteristic of criminologists is that they use concepts as tools to adjust the statistics for your own taste. This survey is based solely on the facts.

Relativisternas uncrowned king Jerzy Sarnecki took enough price when he was in the Metro in January 2016 tried to argue that foreigners overrepresentation of rape would be due to socioeconomic factors. One may wonder what research is based in reality would show that poverty gives men the desire to rape women. Marxists as Jerzy Sarnecki sees crime as a kind of class struggle and appears motivated by preventing effective solutions rather than reduce crime.

It runs contrary to relativize the other way with a much stronger foundation. How many prosecutors use their power to influence the statistics by setting the bar lower for the prosecution of Swedes than foreigners? It can be both a conscious choice - the front walk of deportation statistics how many prosecutors do not even think foreign rapists to risk expulsion - but also unconsciously, they feel pressure from the top to try to shape the crime statistics as the politically correct image.

Forensic Medicine investigations have shown that around 80% of the so-called ensamkomm- spirit refugee children have lied about his age. There have been many serious consequences for society, one of which is that these men enjoyed heavy penalty discount and avoid deportation if convicted of a crime. After several years of the age of bluffing is a class difference emerged where these are treated with kid gloves while Swedish men of the same age, or for that matter the second generation of immigrants, punished properly under the current legislation. There is a huge legal scandal that age bluffing foreigner can get away with a one-year youth care for rape while a Swedish sentenced to six years in prison for the same crime. It may seem that both should be punished with 20 years in prison, but that's another discussion.

Donations

The survey was conducted voluntarily and I neither expect or need donations, but the issue came up during the feasibility study in the summer. Would anyone still want to support and encourage me, with the risk that it adds to the socio-economic factors Sarnecki talking about, I'll be happy to receive a donation to the bank account 9270-277 302 8. I am also grateful to the survey reaches out to more readers via social media and other channels.

Contact

Political comments are welcome addressed to my Twitter account: @pjjonasson Other questions answered via email: pjjonasson@icloud.com

Copyright

© Joakim P Jonasson 2017. PDF file may be freely distributed - in unaltered condition - via the Internet and other forms of communication. It may also quoted from freely with attribution.