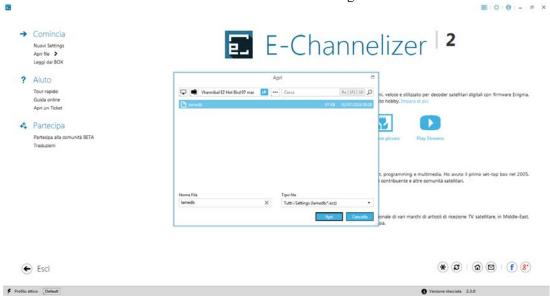
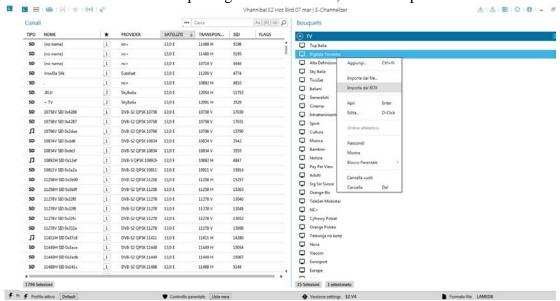
GUIDE: HOW TO IMPORT A BOUQUET (ES.:DTT) IN A NEW CHANNEL LIST

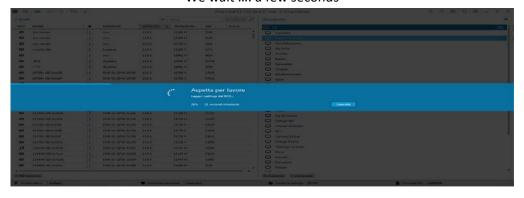
We open the setting management program E-Channelizer, and from the menu on the left click on "Open file>" Let's choose the file in lamedb Vhannibal folder with the new setting.



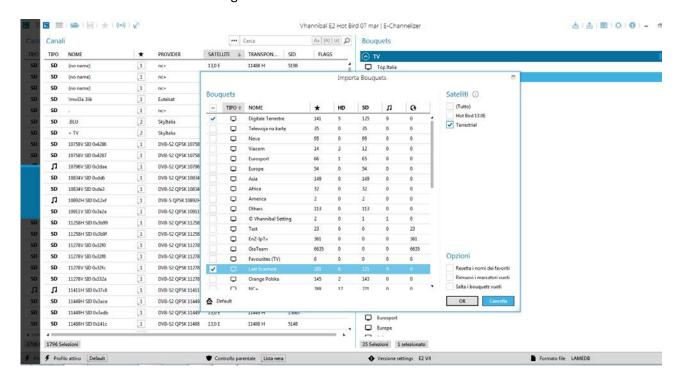
We click on the list Bouquet right mouse button, choose Import from the BOX



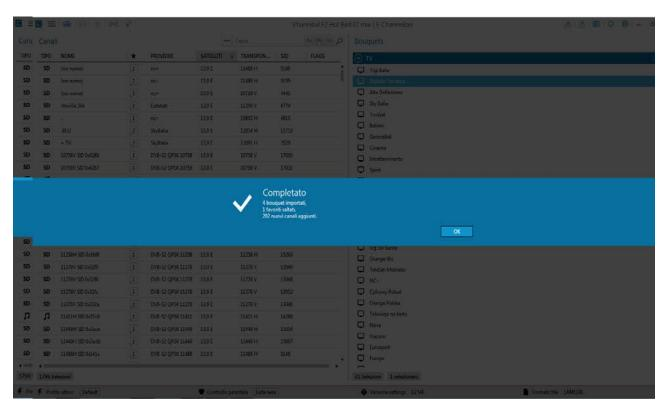
We wait a few seconds



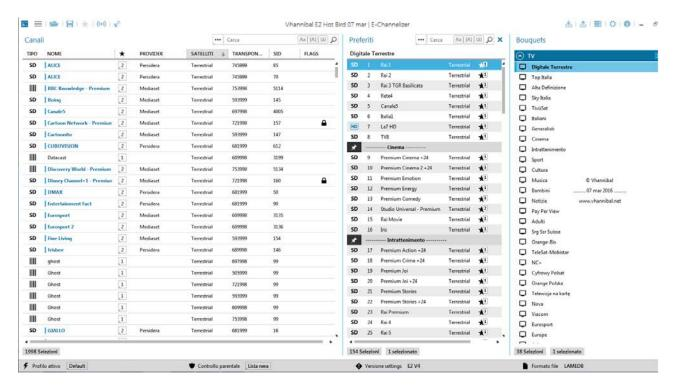
A window opens, choose the favorite lists you want to import: in this case we select Digital Terrestrial Last Scanned. Right "Satellites" select "Terrestrial" - OK



After you click OK await import.



That's it, we will not need to redo the channel tuning Digital Terrestrial, import them into the pc, fix them and send them to Box



Tank's SayyiD A. and his tool ©

@Lululla