

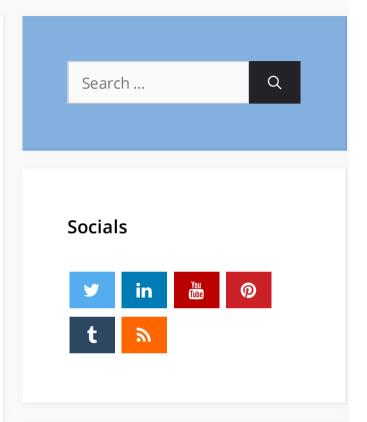


Access Old Cash App Account



It has become very cumbersome to remember the Email ID and Password all at once. In this era, we are addicted to using many different applications on our smartphones. It is common for most users to forget the Email ID and Password of multiple Apps on our smartphones.

Regardless of the apps, if any user wants to access older accounts, a linked Email ID and password are must. Specific steps are laid down, and if followed consistently, any user can access his old accounts.



Recent Posts

Is Cash App International a payment gateway?

Install Cash App on your Device [100%] by yourself | Step-by-Step Guide

Cash App Stock [Detailed Information]



Table Of Contents

- Steps to access old Cash App account:
 - In case if the user has made a new account, the old Cash App account can be merged by following the below-mentioned steps:
- Follow necessary troubleshooting steps to unlock Cash App account:
 - Conclusion:
 - Access Old Cash App Account via Video Tutorial :
- Frequently Asked Questions

This article will give you insights on "How to access Old Cash App account" in a similar way. Follow the full blog, and any user can gain back control of his old account.

The first essential step is to memorise the Email ID, phone number attached to older accounts that can be used to login easily on the official website.

Note: Do not create a new account in case if you forget the essential details. Creating a new account on Cash App will not deactivate an older account; an old Cash App account can only be merged.

Steps to access old Cash App account:

Is there any Cash App clearance fee?

Can I Delete the Cash App history? [100% Solution]

Is Cash App Down? [100% Fix] Cash App Not Working Issue

Login Cash App Without Phone Number? [Get Step-by-Step Solution]

Things To Know About Cash App Customer Service

Cash App ATM

Learn The Procedure To Get A Hold Of Cash App With Ease

Contact Cash App If I Was Scammed and Reuse The Refunded Money Anywhere Else

Cash App Pending

Disclaimer

Green trust cash application is not a partner or venture of square cash application, we are no where connected with the cashapp or other informative

- Open Cash App on your device.
- Olick on the profile icon on your Cash App home screen.
- Tap Sign Out.
- Now enter the phone number or email which was associated with the older account

website. We are only a knowledge based team which does not have any legar registeration, Our intend is to help people with their problems. Cash app does not provide any direct number to contact though you can get help with automated response on Square toll free main number.

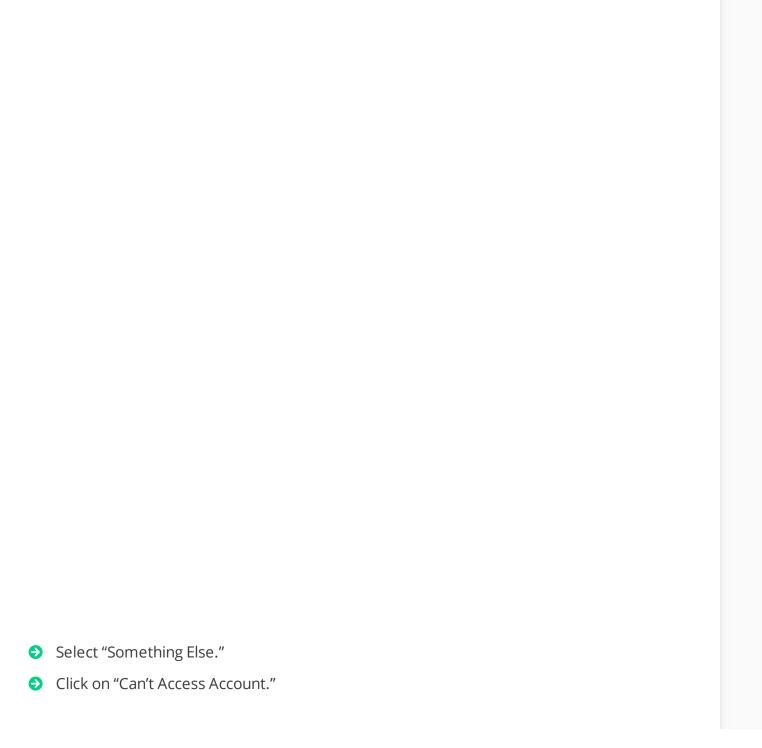
- V NOW CITE THE PHONE HUMBER OF CHAIR WHICH WAS ASSOCIATED WITH THE ORDER ACCOUNT.
- A sign in code will be received on the credential filled.
- Verify the code received, and the account will be logged in.


This will help you to recover your old Cash App account.

In case if the user has made a new account, the old Cash App account can be merged by following the below-mentioned steps:

- Open Cash App on your device.
- Olick on the "Profile" option at the home screen of Cash App.









сазіт Арр ассоцік.

Note: Please note user needs to create a new Cash App account and link the old bank account and debit card details.

Follow necessary troubleshooting steps to unlock Cash App account:

Please note we have tried to lay down the necessary troubleshooting steps to unlock your Cash App account before connecting with customer care executives.

- Make sure to connect your device with a robust working internet connection.
- Always log in on the official platform of Cash App. Users can log in via installing Cash App on a mobile device or by opening Cash App's official website on the computer.
- Install good antivirus software to ensure your personal computer and mobile device is free from viruses and bugs.
- Delete all cache and cookies stored in the memory of your device.
- Check for updates on the mobile device app store to keep your Cash App up to date.

Conclusion:

In this blog, we have mentioned the steps to recover an old Cash App account. Kindly note that it is also possible to easily merge the old Cash App account into a new Cash App account. We would urge you to go through the full blog for a better understanding. If any user is still facing a concern to recover old Cash App account, then please contact customer care executives.

| cess Old Cash App Account via Video Tutorial : |
|---|
| |
| |
| |
| |
| |
| |
| |
| |
| roquantly Ackad Quastions |
| requently Asked Questions |
| hy I get the error "Cash App unable to Sign in on this device"? any users encounter the issue of "Unable to Sign in". This issue occurs when the user is tering wrong login credentials or if the cash app is not up to date or the device is on a eak internet. If still not able to rectify contact our support team for quick assistance right vay. |

How do I recover my Cash App account?

You cannot recover the old Cash App account, but yes there is an alternative method that could help you to gain access to the old account. Check the simple steps which are given above in the article.

Can I open another Cash App account?

Yes, Cash App allows its users to open and use multiple accounts, but there are some conditions. If a user is creating another account, he needs to make sure that the details of the bank account and the other card details are not the same. Also, the user name in both accounts should be different.

Can I add my old Cash App card to a new account?

Yes, you can add the old Cash App card to the new account and use it to withdraw money and make payments to the stores for this you have to merge your accounts.

Is it possible to get money back from the old Cash App account?

We always recommend you to take all your money out of the Cash App account if you decide not to use it for a long time or for some time. Suppose you have access to the old version then you can log in to it and Cash out all the money to your respective bank. If you don't have access to that account, then you need to contact Cash App Support so they could verify the identity and help you in getting all the money back.

@ 2021 Green Trust Cash App