#### 1. General rules

### 1.1 Password on every round will be: FGRS

#### 1.2 Car classes:

Classes	Cars
Class 1	RB4 GT; FXO Turbo; XR GT-Turbo
Class 2	XF GTi; XR GT; UF1000

- 1.3 You can,t change car between stages or loops but you can change between rounds.
- 1.4 One day before we will annonce itinerary and links to clips from stages for reconnaissance which shows how stage goes through map roads etc.
- 1.5 Saving and publishing layouts of stages is prohibited.
- 1.6 You must have passenger (co-driver) in the car.
- 1.7 Before every rally you can drive on the SHAKEDOWN (rally stage without timing) for small warm up and correct setup.
- 1.8 Rally will be splitted on loops. That lets seperate rally between 2 days for less persistent drivers by loops (friday-saturday).
- 1.9 Every loop will have max two stages.
- 1.10 First passing of the loop is reconnaissance and it is not counted to rally classification.
- 1.11 Before every stage you must do **STARTING PROCEDURE**, which will be shown on the futher part of the text.
- 1.12 Every stage will preceded by road section from service park or finish-stop (Time Control B) of previous stage to TC A (Time Control A), and next do **STARTING PROCEDURE**.
- 1.13 Every stage has FLYING FINISH. designated by green big tire stack 4, after which will be TC B (finish-stop).
- 1.14 In events we using Super Rally system which allow return to rally on next loop with TARIFF from previous stage/s and can't restart except hackers, DDoS etc.
- 1.15 Driver who do not start to stage is moved at the end of the list and have 30sec to drive after all or we use Super Rally system.

- 1.16 When faster driver catch up slower driver in front of, slower driver must let to overtake for faster driver or he can get a time penalty.
- 1.17 On every stage first car on the road will be car of organizers ORG which will show the stage before first crew drive he stage.

### 2. Starting procedure - how to start stage

- 2.1 Before every stage you must do **STARTING PROCEDURE**.
- 2.2 Everyone spawns in service pack after "/restart" command!
- 2.3 Starting procedure elements:
  - a) Service park place where game respawns you
  - b) Time control 1A place in front of yellow line where u need to stop and wait until the car in front of you starts
  - c) Start 1 stop before blue line and when game clock show your first stage starting time start the first stage
  - d) Finish 1 green, big tyre stacks in both sides of the road (do not use Shift + P / S)
  - e) TC 1B
  - f) TC 2A place in front of yellow line where u need to stop and wait until the car in front of you starts
  - g) Start 2 stop before blue line and when game clock show second stage starting time start the second stage
  - h) Finish 2 green, big tyre stacks in both sides of the road (do not use Shift + P / S)
  - i) TC 2B
  - j) Go back to the service park. Use F12 to turn off tyre change and refueling. In the service park wait until repair is finished and now u can use Shift + P / S

# 3. Stage elements:

Time Control A and Start



This shows where u can't cut the corner




The red barrier at the end of long barrier always show you direction




Big bales



### Chicane



# Do donut here




# Jump



# Finish



#### Time Control B



#### 4. Penalties

- 5.1 Joining without calling kick, and next ban!
- 5.2 TARIFF is time penalty- the fastest class time +2 mins
- 5.3 Game penalties don't count until you reach 30 sec penalty, then u get 30 sec penalty
- 5.4 Excessive corner cutting punished by time penalty from 2 seconda (for one object) to 60sec

### 5.5 Falstart

- start after 59sec 10sec
- start before 59sec 20sec
- start before 50sec DSQ from stage and tariff

### 5.6 Penalties about wrong starting procedure:

- start before game green "Start" sign after joining on map- 30sec by game;
- do not stop on TC and start line- 30 sec;
- exceeding yellow line when previous car do not start 30sec;
- crashing into car on start line DSQ;
- reversing between start line and TC A DSQ from the stage and tariff;
- avoiding start procedure elements DSQ from the stage and tariff;
- warming tires after yellow line DSQ from the stage and tariff.

5.7 Unpredicted situation by this rules will be considered seperetaly and eventually punished.

### 5. Sign ups: <a href="https://goo.gl/forms/OYdq5wX0VMRf3BuS2">https://goo.gl/forms/OYdq5wX0VMRf3BuS2</a>

We will send back message with your start number and roadbook to rally. Please put your start number on registation plate without anything else.