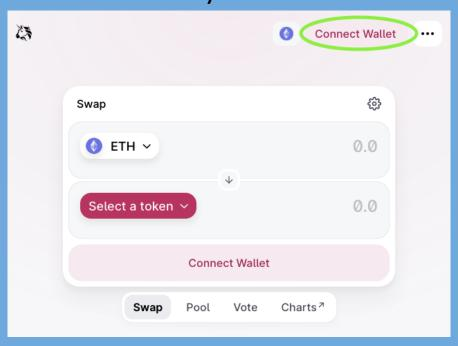
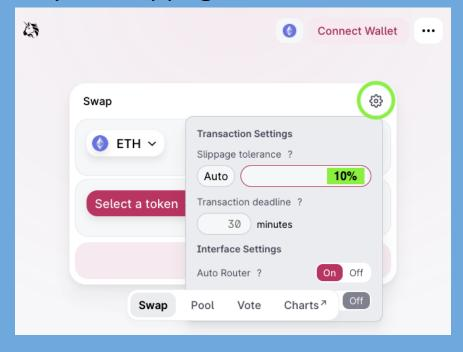


1. Go to https://app.uniswap.org/#/swap and click here to connect your wallet

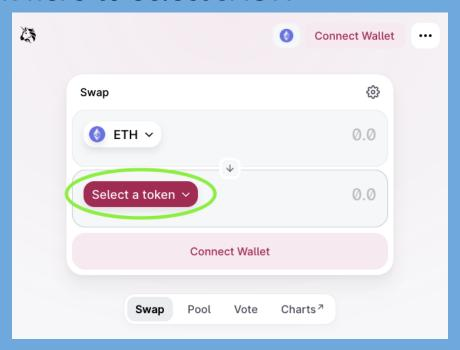


2. Adjust your slippage to 10%



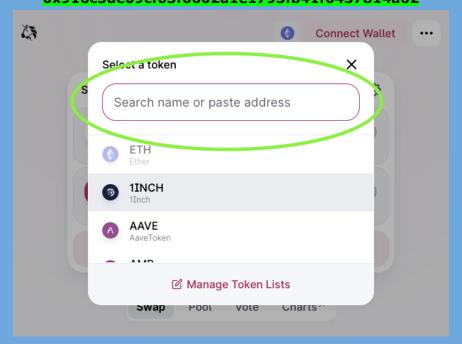


3. Click here to select JACY!



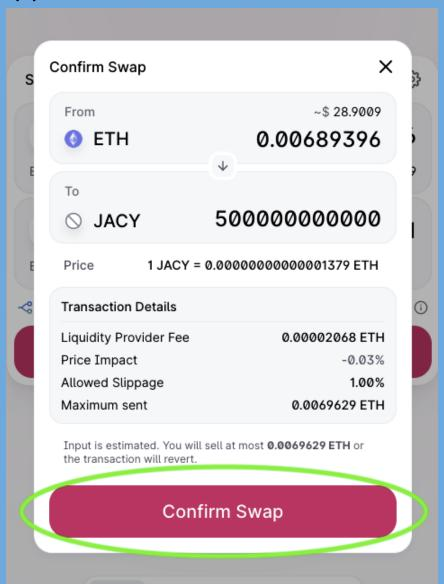
4. Paste the contract to add JACY to list

0x916c5de09cf63f6602d1e1793fb41f6437814a62





5. Confirm your swap! After this step you'll be required to confirm the gas fees with your wallet app



Important:

- Make sure you have the correct contract address for JACY;
- If you get stuck in the Confirm Swap screen, try raising your slippage in steps of 1%.
- Remove the old JACY (Jacywaya) from your token list to avoid the risk of buying the old contract. Our team IS NOT able to recover tokens and/or ETH applied towards the wrong contract address.